Linear Choke, flat design



See below: Approvals and Compliances

Description

- Linear choke
- THT-terminals
- Inductor horizontally positioned in housing
- SMD version on request

Applications

- Smoothing RFI suppression choke
- RFI suppression choke
- Chopper amplifiers
- DC drives and stepper motor controls
- Switching power supplies Last order date: 30.03.2025
- Last delivery date: 30.06.2025

Weblinks

pdf data sheet, html datasheet, General Product Information, Approvals, Distributor-Stock-Check, Detailed request for product

Technical Data

Rated voltage	up to 600 VDC	Isolation Voltage	2 kV eff., winding to ambient
Rated Current	0.45 - 7 A @ Ta 70 °C	Climatic Category	40/125/21 acc. to IEC 60068-1
Rated inductance	0.015 - 3 mH, Tol. ±15%	Allowable Operation Temp.	-40 °C to 125 °C
Power Operating Frequency	up to 20 kHz		
Terminal Type	THT		
Weight	7 - 18g		
Material	UL 94V-0		
Sealing Compound	UL 94V-0		

Approvals and Compliances

Detailed information on product approvals, code requirements, usage instructions and detailed test conditions can be looked up in Details about Approvals

SCHURTER products are designed for use in industrial environments. They have approvals from independent testing bodies according to national and international standards. Products with specific characteristics and requirements such as required in the automotive sector according to IATF 16949, medical technology according to ISO 13485 or in the aerospace industry can be offered exclusively with customer-specific, individual agreements by SCHURTER.

Application standards

Application standards where the product can be used

Organization	Design	Standard	Description
IEC	Suitable for applications acc.	IEC/UL 62368-1	Audio/video, information and communication technology equipment - Part 1: Safety requirements

DLF

Compliances

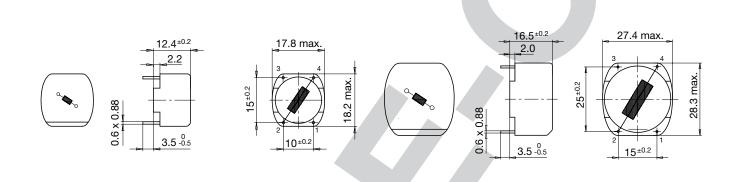
The product complies with following Guide Lines

Identification	Details	Initiator	Description
CE	CE declaration of conformity	SCHURTER AG	The CE marking declares that the product complies with the applicable requirements laid down in the harmonisation of Community legislation on its affixing in accordance with EU Regulation 765/2008.
UK CA	UKCA declaration of conformity	SCHURTER AG	The UKCA marking declares that the product complies with the applicable requirements laid down in the British Amendment of Regulation (EC) 765/2008.
RoHS	RoHS	SCHURTER AG	Directive RoHS 2011/65/EU, Amendment (EU) 2015/863
0	China RoHS	SCHURTER AG	The law SJ / T 11363-2006 (China RoHS) has been in force since 1 March 2007. It is similar to the EU directive RoHS.
REACH	REACH	SCHURTER AG	On 1 June 2007, Regulation (EC) No 1907/2006 on the Registration, Evaluation, Authorization and Restriction of Chemicals 1 (abbreviated as "REACH") entered into force.

Dimension [mm]

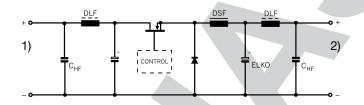
Case 04-1





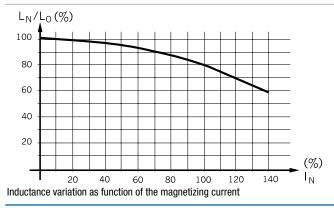
Diagrams

Application in DC-DC Converter



1) DC-Input unregulated
2) DC-Output regulated

Derating Curves



Variants

l _n [A]	L _n (mH)	R _{cu} [mΩ]	f _{RES} [MHz]	Weight [g]	Housing	Packing unit [pcs.]	Order Number	
0.4	1.5	2150	0.5	7 g	04-1	45	DLF-18-0001	
0.6	0.65	690	1	7 g	04-1	45	DLF-18-0002	
1.2	0.17	190	2.8	7 g	04-1	45	DLF-18-0003	
1.5	0.11	150	8	7 g	04-1	45	DLF-18-0004	
2	0.06	79	12	7 g	04-1	45	DLF-18-0005	
4	0.015	17	28	7 g	04-1	45	DLF-18-0006	
0.45	3	3300	-	18 g	15-1	40	DLF-28-0001	
0.6	3	1700	0.3	18 g	15-1	40	DLF-28-0002	
1	1	550	0.8	18 g	15-1	40	DLF-28-0003	
1.5	0.5	270	1.2	18 g	15-1	40	DLF-28-0004	
1.8	0.3	180	3.3	18 g	15-1	40	DLF-28-0005	
3	0.1	70	7.5	18 g	15-1	40	DLF-28-0006	
4.5	0.05	30.5	-	18 g	15-1	40	DLF-28-0007	
7	0.02	13	20	18 g	15-1	40	DLF-28-0008	

Availability for all products can be searched real-time: https://www.schurter.com/en/info-center/support-tools/stock-check-distributors

The specifications, descriptions and illustrations indicated in this document are based on current information. All content is subject to modifications and amendments. Information furnished is believed to be accurate and reliable. However, users should independently evaluate the suitability and test each product selected for their own applications.