Shock-Safe Fuseholder, 5 x 20 / 6.3 x 32 mm, Slotted Cap







Socket with Slotted Cap (grey)





Socket with Slotted Cap

Socket with Fingergrip Cap

250 VAC · 4 W / 10 A (VDE) · 600 VAC/DC · 20 A (UL/CSA)

Description

- Quick-conntect or solder terminals



References

Fuseholder to A12FA 250V; FSF 5x20; FTT 5x20; SPT 6.3x32 Weblinks

pdf data sheet, html datasheet, General Product Information, Distributor-Stock-Check, Accessories, Detailed request for product, Microsite

Technical Data

Shock-Safe Category	PC2
Fuse-Link	5 x 20 / 6.3 x 32 mm
Mounting	Panel mount, Front Side
Attachment	Fixing Nut
Terminal	Solder / Quick-Connect 4.8 x 0.5 mm
Rated Voltage	250 VAC , 600 VAC/DC
Rated current	10A (VDE), 20A (UL/CSA)
Rated Power Acceptance IEC	4W / 10A @ Ta 23 °C
	Admissible power acceptance at higher
	ambient temperature see derating cur-
	Ves
	10.10
Degree of Protection	IP40
Degree of Protection Protection Class	IP40 Suitable for appliances with protection
	Suitable for appliances with protection
Protection Class	Suitable for appliances with protection class I acc. to IEC 61140
Admissible Ambient Temp.	Suitable for appliances with protection class I acc. to IEC 61140 -40 °C to 85 °C
Admissible Ambient Temp. Climatic Category	Suitable for appliances with protection class I acc. to IEC 61140 -40°C to 85°C 40/085/21 acc. to IEC 60068-1
Admissible Ambient Temp. Climatic Category Material: Socket	Suitable for appliances with protection class I acc. to IEC 61140 -40 °C to 85 °C 40/085/21 acc. to IEC 60068-1 Thermoplastic, black, UL 94V-0
Admissible Ambient Temp. Climatic Category Material: Socket Material: Terminals	Suitable for appliances with protection class I acc. to IEC 61140 -40 °C to 85 °C 40/085/21 acc. to IEC 60068-1 Thermoplastic, black, UL 94V-0 Copper alloy, tin-plated
Admissible Ambient Temp. Climatic Category Material: Socket Material: Terminals Unit Weight	Suitable for appliances with protection class I acc. to IEC 61140 -40 °C to 85 °C 40/085/21 acc. to IEC 60068-1 Thermoplastic, black, UL 94V-0 Copper alloy, tin-plated 5.5 g / 3.22 g
Protection Class Admissible Ambient Temp. Climatic Category Material: Socket Material: Terminals Unit Weight Storage Conditions	Suitable for appliances with protection class I acc. to IEC 61140 -40 °C to 85 °C 40/085/21 acc. to IEC 60068-1 Thermoplastic, black, UL 94V-0 Copper alloy, tin-plated 5.5 g / 3.22 g 0 °C to 60 °C, max. 70% r.h.

Soldering Methods	Iron
	Soldering Profile
Solderability	350 °C / 2 - 3 sec acc. to IEC 60068-2-
	20, Test Ta, method 2
Resistance to Soldering Heat	350 °C / 10 sec acc. to IEC 60068-2-20,
	Test Tb, method 2
Contact Resistance	\leq 10 m Ω at 100 mA acc. to IEC
	60127-6
Dielectric Strength	>3kV
	> 4 kV between L/N-PE
	(50Hz: 1 min)
Impulse Withstand Voltage	> 4 kV between L-N
	> 6 kV between Front Panel and L/N
Insulation Resistance	$> 10 M\Omega$ between L-N
	$>100M\Omega$ between Front Panel and L/N
	(500 VDC: 1 min)
Overvoltage Category	III acc. to IEC 60664-1
Pollution Degree	3 acc. to IEC 60664-1
Admissible Torque on Fixing	max 1.2 Nm
Nut	
Panel Thickness	max 7 mm

Approvals and Compliances

Detailed information on product approvals, code requirements, usage instructions and detailed test conditions can be looked up in Details about Approvals

SCHURTER products are designed for use in industrial environments. They have approvals from independent testing bodies according to national and international standards. Products with specific characteristics and requirements such as required in the automotive sector according to IATF 16949, medical technology according to ISO 13485 or in the aerospace industry can be offered exclusively with customer-specific, individual agreements by SCHURTER.

Approvals

The approval mark is used by the testing authorities to certify compliance with the safety requirements placed on electronic products. Approval Reference Type: FEU

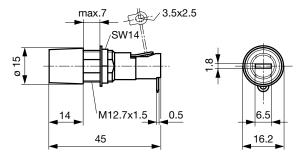
Approval Logo	Certificates	Certification Body	Description
DE	VDE Approvals	VDE	VDE Certificate Number: 40045912
	UL Approvals	UL	UR File Number: E39328

Product standards

Product standards that are referenced Organization Standard Description Desian IEC 60127-6 Designed according to Miniature fuses Part 6 Fuse-holders for miniature fuse-links <u>IEC</u> UL 4248-1 Designed according to Standard for Safety Fuseholders (ዚ) CSA C22.2 no. 4248.1 Designed according to Industrial Control Equipment GE CSA Group Application standards Application standards where the product can be used Organization Design Standard Description Suitable for applications acc. IEC/UL 62368-1 Audio/video, information and communication technology equipment - Part **IEC** 1: Safety requirements Suitable for applications acc. IEC 60335-1 Safety of electrical appliances for household and similar purposes. Meets IEC the requirements for appliances in unattended use. This includes the enhanced requirements of glow wire tests acc. to IEC 60695-2-11 or -12 & -13. Compliances The product complies with following Guide Lines Identification Details Initiator Description SCHURTER AG CE declaration of conformity The CE marking declares that the product complies with the applicable CE requirements laid down in the harmonisation of Community legislation on its affixing in accordance with EU Regulation 765/2008. UKCA declaration of conformity SCHURTER AG The UKCA marking declares that the product complies with the applicable requirements laid down in the British Amendment of Regulation (EC) 765/2008 RoHS SCHURTER AG Directive RoHS 2011/65/EU, Amendment (EU) 2015/863 oHS China RoHS SCHURTER AG The law SJ / T 11363-2006 (China RoHS) has been in force since 1 March Ξ 2007. It is similar to the EU directive RoHS. SCHURTER AG REACH On 1 June 2007, Regulation (EC) No 1907/2006 on the Registration, REAC Evaluation, Authorization and Restriction of Chemicals 1 (abbreviated as "REACH") entered into force. White Paper Glow wire test SCHURTER AG Meets the requirements of IEC 60335-1 for appliances in unattended use. 00 This includes the enhanced requirements of glow wire tests acc. to IEC 60695-2-11 or -12 &-13.

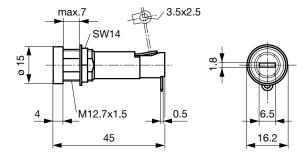
Dimension [mm]

46.5 mm



Variant 0031.1653

2

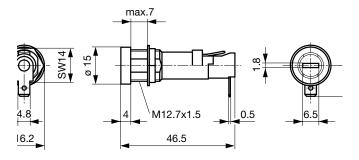


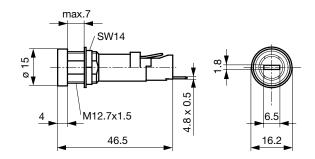
Variant 0031.1673

Circuit Protection

SCHURTER

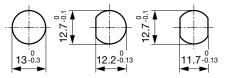
ELECTRONIC COM





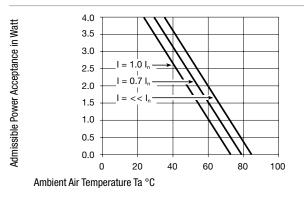
Variant 0031.1693

Variant 0031.1694



Mounting holes

Derating Curves



Variants

Holder	Сар	Fuse-Link	Terminal	Position End-Terminal	Degree of Protection	Colour Cap	Remark	Order Number
•	-	5 x 20 / 6.3 x 32mm	Quick-Connect 4.8 x 0.5	90° to Fuse Axis	IP40	-	-	0031.1693
٠	-	5 x 20 / 6.3 x 32mm	Quick-Connect 4.8 x 0.5	Straight to Fuse Axis	IP40	-	-	0031.1694
•	-	5 x 20 / 6.3 x 32mm	Solder	90° to Fuse Axis	IP40	-	-	0031.1653
•	-	5 x 20 / 6.3 x 32mm	Solder	90° to Fuse Axis	IP40	-	See details in drawing	0031.1673
٠	slotted	5 x 20mm	Quick-Connect 4.8 x 0.5	90° to Fuse Axis	IP40	black	0031.1693 + 0031.1663	0031.1706
•	slotted	6.3 x 32mm	Quick-Connect 4.8 x 0.5	Straight to Fuse Axis	IP40	grey	0031.1694 + 0031.1666	0031.1764
•	slotted	6.3 x 32mm	Solder	90° to Fuse Axis	IP40	black	0031.1673 + 0031.1661	0031.1672
•	slotted	5 x 20mm	Solder	90° to Fuse Axis	IP40	black	0031.1673 + 0031.1663	0031.1753
•	Fingergrip	6.3 x 32mm	Quick-Connect 4.8 x 0.5	Straight to Fuse Axis	IP40	black	0031.1694 + 0031.1667	0031.1765
•	Fingergrip	6.3 x 32mm	Solder	90° to Fuse Axis	IP40	black	0031.1673 + 0031.1667	0031.1755

Availability for all products can be searched real-time: https://www.schurter.com/en/info-center/support-tools/stock-check-distributors

Packaging Unit

Required Accessory

Description



Fingergrip_FEU__FAU__FAC Caps Fingergrip for Holder FEU, FAU, FAC



Caps_to_FEU_FAU_FAC Caps to Holder FEU, FEU (Med), FAU, FAC

Accessories



Nut_for_fuse_holder Mounting accessories for fuse holder



28.04.2025