Shock-Safe Fuseholder, 5 x 20 mm, Slotted Cap, IP 67





Terminal parallel to fuse axis

Terminal 90° to fuse axis

250 VAC · 2.5 W / 10 A (VDE) · 250 VAC/DC · 10 A (UL/CSA)

Description

- Screw type fuse carrier

Unique Selling Proposition

- Complete protection against touch
- Protection against temporary submergence
- Compact design

Technical Data

Shock-Safe Category	PC2
Fuse-Link	5 x 20 mm
Mounting	Panel mount, Front Side
Attachment	Fixing Nut
Terminal	Solder
Rated Voltage	250 VAC (VDE), 250 VAC/DC (UL/CSA)
Rated current	10A (VDE), 10A (UL/CSA)
Rated Power Acceptance IEC	2.5W / 10A @ Ta 23°C
	Admissible power acceptance at higher
	ambient temperature see derating cur-
	Ves
Degree of Protection	IP67
Protection Class	Suitable for appliances with protection
	class I acc. to IEC 61140
Admissible Ambient Temp.	-40 °C to 85 °C
Admissible Ambient Temp. Climatic Category	
	-40 °C to 85 °C
Climatic Category	-40 °C to 85 °C 40/085/21 acc. to IEC 60068-1
Climatic Category Material: Socket	-40 °C to 85 °C 40/085/21 acc. to IEC 60068-1 Thermoplastic, black, UL 94V-0
Climatic Category Material: Socket Material: Terminals	-40 °C to 85 °C 40/085/21 acc. to IEC 60068-1 Thermoplastic, black, UL 94V-0 Copper alloy, tin-plated
Climatic Category Material: Socket Material: Terminals Unit Weight	-40 °C to 85 °C 40/085/21 acc. to IEC 60068-1 Thermoplastic, black, UL 94V-0 Copper alloy, tin-plated 6 g
Climatic Category Material: Socket Material: Terminals Unit Weight Storage Conditions	-40 °C to 85 °C 40/085/21 acc. to IEC 60068-1 Thermoplastic, black, UL 94V-0 Copper alloy, tin-plated 6 g 0 °C to 60 °C, max. 70% r.h.

See below: Approvals and Compliances

Weblinks

pdf data sheet, html datasheet, General Product Information, Distributor-Stock-Check, Accessories, Detailed request for product, Microsite

Soldering Methods	Iron
	Soldering Profile
Solderability	350 °C / 2 sec acc. to IEC 60068-2-20,
	Test Ta, method 2
Resistance to Soldering Heat	350°C / 10 sec acc. to IEC 60068-2-20,
5	Test Tb, method 2
Contact Resistance	\leq 10 m Ω at 100 mA acc. to IEC
	60127-6
Dielectric Strength	> 3 kV
	> 4 kV between live parts
	(50Hz: 1 min)
Impulse Withstand Voltage	> 4 kV between live parts
	> 6 kV between live parts
Insulation Resistance	$> 10 M\Omega$ between live parts
	$> 100 M\Omega$ between live parts
	(500 VDC: 1 min)
Overvoltage Category	III acc. to IEC 60664-1
Pollution Degree	3 acc. to IEC 60664-1
Admissible Torque on Fixing	max 1.2 Nm
Nut	
Panel Thickness	max 6mm

Approvals and Compliances

Detailed information on product approvals, code requirements, usage instructions and detailed test conditions can be looked up in Details about Approvals

SCHURTER products are designed for use in industrial environments. They have approvals from independent testing bodies according to national and international standards. Products with specific characteristics and requirements such as required in the automotive sector according to IATF 16949, medical technology according to ISO 13485 or in the aerospace industry can be offered exclusively with customer-specific, individual agreements by SCHURTER.

Approvals

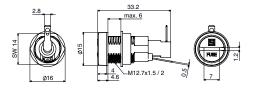
The approval mark is used by the testing authorities to certify compliance with the safety requirements placed on electronic products. Approval Reference Type: FIN

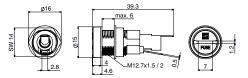
Approval Logo	Certificates	Certification Body	Description
	VDE Approvals	VDE	VDE Certificate Number: 133472
c FN ° us	UL Approvals	UL	UR File Number: E39328

Organization	Design	Standard	Description
EC	Designed according to	IEC 60127-6	Miniature fuses. Part 6. Fuse-holders for miniature fuse-links
મ	Designed according to	UL 4248-1	Industrial Control Equipment
CSA Group	Designed according to	CSA C22.2 no. 4248.1	Industrial Control Equipment
Application sta	ndards		
Application standa	ards where the product can be used		
Organization	Design	Standard	Description
IEC	Suitable for applications acc.	IEC/UL 62368-1	Audio/video, information and communication technology equipment - Part 1: Safety requirements
IEC	Suitable for applications acc.	IEC 60335-1	Safety of electrical appliances for household and similar purposes. Meets the requirements for appliances in unattended use. This includes the enhanced requirements of glow wire tests acc. to IEC 60695-2-11 or -12 & -13.
Compliances The product comp	olies with following Guide Lines		
The product comp	olies with following Guide Lines Details	Initiator	Description
-	3	Initiator SCHURTER AG	Description The CE marking declares that the product complies with the applicable requirements laid down in the harmonisation of Community legislation on its affixing in accordance with EU Regulation 765/2008.
The product comp Identification	Details		The CE marking declares that the product complies with the applicable requirements laid down in the harmonisation of Community legislation on
The product comp Identification	Details CE declaration of conformity	SCHURTER AG	The CE marking declares that the product complies with the applicable requirements laid down in the harmonisation of Community legislation on its affixing in accordance with EU Regulation 765/2008. The UKCA marking declares that the product complies with the applicable requirements laid down in the British Amendment of Regulation (EC)
The product comp Identification	Details CE declaration of conformity UKCA declaration of conformity	SCHURTER AG	The CE marking declares that the product complies with the applicable requirements laid down in the harmonisation of Community legislation on its affixing in accordance with EU Regulation 765/2008. The UKCA marking declares that the product complies with the applicable requirements laid down in the British Amendment of Regulation (EC) 765/2008.
The product comp Identification	Details CE declaration of conformity UKCA declaration of conformity RoHS	SCHURTER AG SCHURTER AG SCHURTER AG	The CE marking declares that the product complies with the applicable requirements laid down in the harmonisation of Community legislation on its affixing in accordance with EU Regulation 765/2008. The UKCA marking declares that the product complies with the applicable requirements laid down in the British Amendment of Regulation (EC) 765/2008. Directive RoHS 2011/65/EU, Amendment (EU) 2015/863 The law SJ / T 11363-2006 (China RoHS) has been in force since 1 March

Dimension [mm]

- 39.3 mm

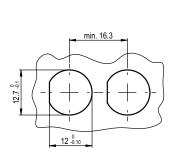


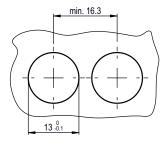


Variant 0031.1353

Variant 0031.1351

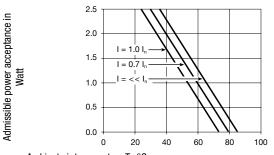
All illuminated products and all non illuminated push buttons with symbols are supplied with anti-rotation protection





Derating Curves

acc. to IEC



Ambient air temperature Ta °C

Variants

Holder	Сар	Terminal	Position End-Terminal	Degree of Pro- tection	Order Number
٠	slotted	Solder	Straight to Fuse Axis	IP67	0031.1351
٠	slotted	Solder	90° to Fuse Axis	IP67	0031.1353

Availability for all products can be searched real-time: https://www.schurter.com/en/info-center/support-tools/stock-check-distributors

Quick-Connect Terminals on Request

Packaging Unit Bulk (100 pcs.)	Packaging Unit
--------------------------------	----------------

02.04.2025