### Sine wave output filter with a voltage dc link



Approvals and Compliances
<ul> <li>Applications <ul> <li>Optimized for long motor cables (up to 1000 m) and operation under full load</li> <li>Equipped with voltage connection to converter dc link circuit for best results</li> <li>Frequency converters in uninterruptible power supplies, elevators, heating-, ventilating- and air conditioning-systems, traction and conveyer systems</li> <li>Cost saving technologie, increase of motor life time, deployment of flexible lightweight unshielded instead of expensive shielded motor cables, reduced fitting work</li> </ul> </li> <li>References <ul> <li>This type is Phase-out without alternate type Last order date: 15.12.2019</li> </ul> </li> </ul>
pdf data sheet, html datasheet, General Product Information, Approvals, Distributor-Stock-Check, Detailed request for product, Microsite

See below:

Technical Data	
Rated Current	4 - 16A @ Ta 40 °C
Rated voltage	500/288 VAC: 50/60 Hz
Approval for	4 - 16 A @ Ta °C / 500/288 VAC; 50
Overload Current	1.5 x lr for 1 minute, per hour
Dielectric Strength	500/288 VAC:
	1.1 kVDC between L-L
	2.5 kVDC between L-PE
	Test voltage (2 sec)
Weight	16 - 24 kg

Metal UL 94V-2

Mounting	Screw-on mounting on chassis, from top
Terminal	Screw clamps
Operating Temperature	-25 °C to 100 °C
Climatic Category	25/100/21 acc. to IEC 60068-1
Degree of Protection	IP20 acc. to IEC 60529
Protection Class	Suitable for appliances with protection class I acc. to IEC 61140

### **Approvals and Compliances**

Material: Housing

Sealing Compound

Detailed information on product approvals, code requirements, usage instructions and detailed test conditions can be looked up in Details about Approvals

SCHURTER products are designed for use in industrial environments. They have approvals from independent testing bodies according to national and international standards. Products with specific characteristics and requirements such as required in the automotive sector according to IATF 16949, medical technology according to ISO 13485 or in the aerospace industry can be offered exclusively with customer-specific, individual agreements by SCHURTER.

#### **Application standards**

Application standards where the product can be used

Design

Designed for applications acc.

```
Standard
```

Description

IEC

IEC/UL 62368-1

IEC 62368-1 includes the basic requirements for safety of audio, video, information technology and office equipment.

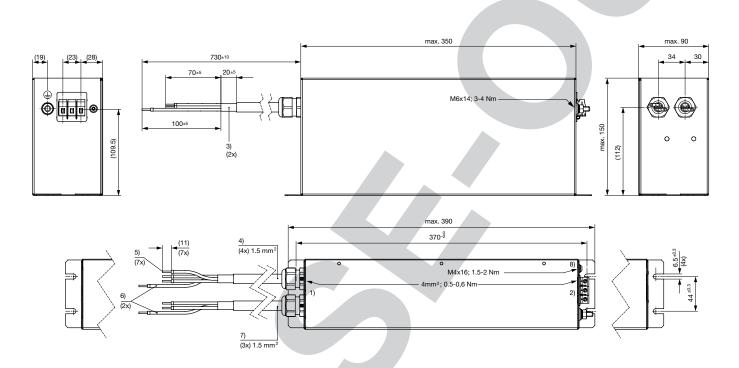
## Compliances

The product complies with following Guide Lines

Identification	Details	Initiator	Description
CE	CE declaration of conformity	SCHURTER AG	The CE marking declares that the product complies with the applicable requirements laid down in the harmonisation of Community legislation on its affixing in accordance with EU Regulation 765/2008.
	RoHS	SCHURTER AG	Directive RoHS 2011/65/EU, Amendment (EU) 2015/863
<b>@</b>	China RoHS	SCHURTER AG	The law SJ / T 11363-2006 (China RoHS) has been in force since 1 March 2007. It is similar to the EU directive RoHS.
REACH	REACH	SCHURTER AG	On 1 June 2007, Regulation (EC) No 1907/2006 on the Registration, Evaluation, Authorization and Restriction of Chemicals 1 (abbreviated as "REACH") entered into force.

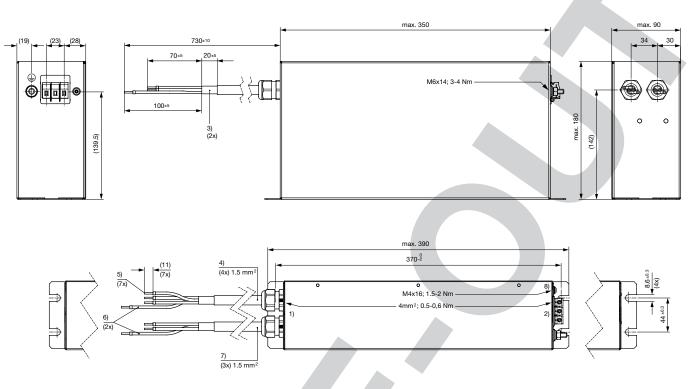
## Dimension [mm]

Case 2G

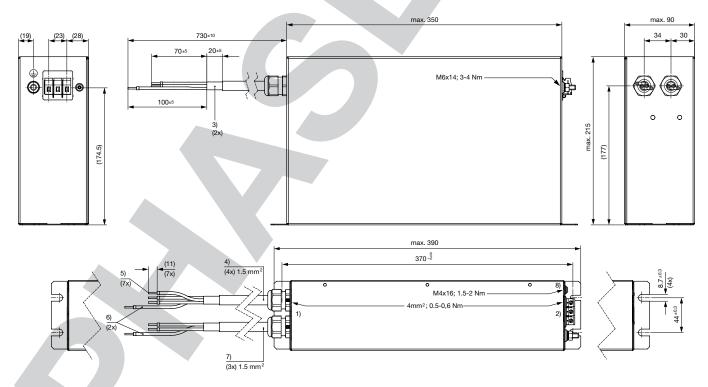


1) Inverter 2) Motor 3) Shield 4) Shielded cable 5) Endsleeves 6) Ground 7) Shieldes cable 8) Operation Mode

Case IB

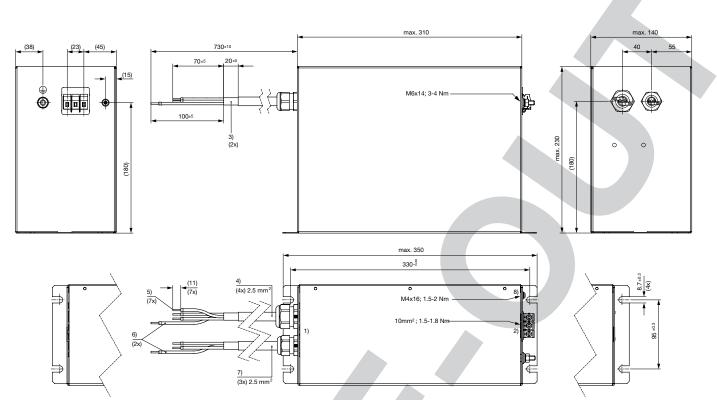


1) Inverter 2) Motor 3) Shield 4) Shielded cable 5) Endsleeves 6) Ground 7) Shieldes cable 8) Operation Mode Case 2H



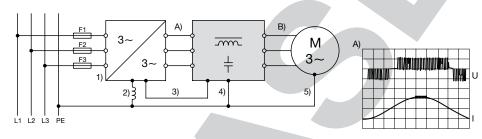
1) Inverter 2) Motor 3) Shield 4) Shielded cable 5) Endsleeves 6) Ground 7) Shieldes cable 8) Operation Mode

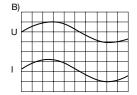
Case 2I



1) Inverter 2) Motor 3) Shield 4) Shielded cable 5) Endsleeves 6) Ground 7) Shieldes cable 8) Operation Mode

### Diagrams





#### Note:

The inverter switching frequency must lie within the range from 2 to 20kHz. A switching frequency below or above the mentioned range will result in poor performances. Sine wave output filters with dc-link produce leakage currents. These leakage currents could, in combination with certain OEM inverter types, disturb overall system performance, causing a "over current or short to earth" error message on the inverter. For such cases Schurter suggests the following three solutions or a combination of each:

1) Increasing the switching frequency of the inverter (drawback: increased power loss in the inverter)

2) Activating the low leakage sine wave output filter operation mode by removing the factory set detachable screw (drawback: light increase of the leakage current in the motor)

3) Connecting a ground wire choke type DEH in the inverters earth connection (drawback: additional component)

1) Inverter 2) Ground choke 3) DC-Link 4) Sine wave output filter 5) Motor

## All Variants

Rate	ed Current	Rated voltage	Switching fre- quency	Motor frequency	Rated motor power	Motor cable lenght	DC resi- stance	Total power loss	Weight	Housings	Order Number
	[A]	[VAC]	[kHz]	[Hz]	[kW]	[m]	<b>[m</b> Ω]	[W]	[kg]		
	8	500/288	220	0200	3.0	<= 1000	220	14	16 kg	IB	FMAC-0SIB-0862
	4	500/288	220	0200	1.5	<= 1000	450	8	13 kg	2G	FMAC-0S2G-0462
	12	500/288	220	0200	5.5	<= 1000	140	20	20 kg	2H	FMAC-0S2H-1262
	16	500/288	220	0200	7.5	<= 1000	110	28	24 kg	21	FMAC-0S2I-1662

Availability for all products can be searched real-time:https://www.schurter.com/en/Stock-Check/Stock-Check-SCHURTER

Packaging unit 1 Pcs

The specifications, descriptions and illustrations indicated in this document are based on current information. All content is subject to modifications and amendments. Information furnished is believed to be accurate and reliable. However, users should independently evaluate the suitability and test each product selected for their own applications.