Piezo Switch Prolonged Signal



Piezo Switch with prolonged impulse Standard version Non-illuminated PSE M22 IV



Multicolor Blue ring illumination PSE M22 RI RGB

See below:

Approvals and Compliances

Description

- Available in version Standard, lettered, with Point Illumination or Ring Illumination
- RGB, RGY: flexible input voltage from 5 28 VDC at constant brightness
- With color combination RGB and RGY
- 7 possible colors with RGB configuration
- 3 possible colors with RGY configuration Assembly by mounting with
- Pins / Wire / Crimp Terminal male / Cable with Faston

Unique Selling Proposition

- Variety of design options regarding size, colour, shape, connection or
- High reliability, long lifetime with more than 20 mill. actuations
- Easy to clean due to a tightly closed surface (IP 69K)
- With RGB or RGY ring illumination

Characteristics

- Housing material types: aluminum or stainless steel, ring illuminated version additionally made of polyamide
- Piezo switch for a longer switching signal duration
- For use in harsh environments, both indoors and outdoors (see technical data)

Other versions on request

- Switch with short switching pulse, type: PSE NO
- Switch for explosion proof applications, type: PSE EX
- Switch with enhanced vandal proof protection, type: PSE HI

References

Alternative: Other diameter

Alternative: Other diameter PSE IV 30

Alternative: switch normal operation: PSE with cable; PSE NO 16; PSE NO 19; PSE NO 22; PSE NO 24; PSE NO 27; PSE NO 30

Weblinks

pdf data sheet, html datasheet, General Product Information, CAD-Drawings, Product News, Detailed request for product, Microsite

Technical Data

uest
uest
hing
9
ılse
•

Machaniaal Data	
Mechanical Data	
Actuating Force	≤ 3 N at centric actuation
Actuating Travel	0.002 mm
Shock Protection	IK02
Mounting screw torque	2.5 Nm
Climatical Data	
Operating Temperature	-20 to 60 °C
Storage Temperature	-20 to 60 °C
IP-Protection	IP67 acc. to IEC 60529, IP69K acc. to DIN 40050-9
Environmental Assessment	+55°C / 93% r.h. acc. to DIN EN 60068-2-30
Salt Spray Test (acc. to DIN 50021-SS)	24 h / 48 h / 96 h Residence Time
Material	
Housing (depending on type)	Stainless Steel, Aluminum anodized
Actuating Area / Insert (with Ring Illumination)	Stainless Steel, Aluminum anodized
Illuminated Ring (Ring Illumi- nation)	Polyamide

Approvals and Compliances

Detailed information on product approvals, code requirements, usage instructions and detailed test conditions can be looked up in Details about Approvals

SCHURTER products are designed for use in industrial environments. They have approvals from independent testing bodies according to national and international standards. Products with specific characteristics and requirements such as required in the automotive sector according to IATF 16949, medical technology according to ISO 13485 or in the aerospace industry can be offered exclusively with customer-specific, individual agreements by SCHURTER.

Application standards

Application standards where the product can be used

Organization	Design	Standard	Description
0	Suitable for applications acc.	EMC Directive:	EMC directive 2014/30/EU
	Suitable for applications acc.	MIL-STD:	202F Method 107G, 202F Method 204D, 202F Method 213B, 416D Method RS103, 810E Method 501.3, 810E Method 502.3, 810E Method 507.3
VDE	Suitable for applications acc.	VDE Certificate Number:	DIN EN 61000-4-2, DIN EN 61000-4-4, DIN EN 61000-4-5
<u>IEC</u>	Suitable for applications acc.	IEC/UL 62368-1	Audio/video, information and communication technology equipment - Part 1: Safety requirements

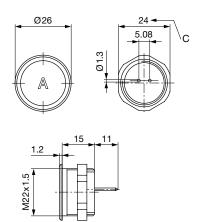
Compliances

The product complies with following Guide Lines

Identification	Details	Initiator	Description
C€	CE declaration of conformity	SCHURTER AG	The CE marking declares that the product complies with the applicable requirements laid down in the harmonisation of Community legislation on its affixing in accordance with EU Regulation 765/2008.
UK CA	UKCA declaration of conformity	SCHURTER AG	The UKCA marking declares that the product complies with the applicable requirements laid down in the British Amendment of Regulation (EC) 765/2008.
RoHS	RoHS	SCHURTER AG	Directive RoHS 2011/65/EU, Amendment (EU) 2015/863
REACH	REACH	SCHURTER AG	On 1 June 2007, Regulation (EC) No 1907/2006 on the Registration, Evaluation, Authorization and Restriction of Chemicals 1 (abbreviated as "REACH") entered into force.

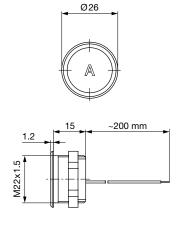
Dimension [mm]

PSE 22 with Pins

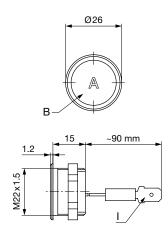


Version available on request

PSE M22 with Wire

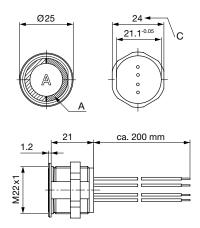


PSE M22 with Crimp Terminal male

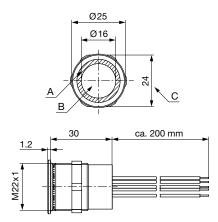


Version available on request

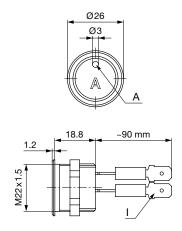
PSE M22 RI with Wires



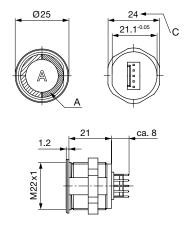
PSE M22 RI RGB with wires



PSE M22 PI with Crimp Terminal male

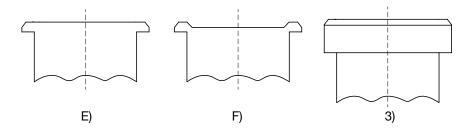


PSE M22 RI with Plug Connector



Version available on request

Design actuating area



Legend:

A = Illumination Area

B = Actuating Area

C = Width Across Flats

I = Crimp Terminal male 6.3 x 0.8

PI = Point Illumination

RI = Ring Illumination

Lettering:

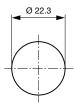
- either with/without lettering
- position of the connections with respect to the position of the lettering is not defined

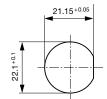
- F) with finger guidance E) without finger guidance 3) elevated front design: M19 (standard, others on request)

Dimension

PSE 22 RGB

PSE M22 RI (excl. RGB)



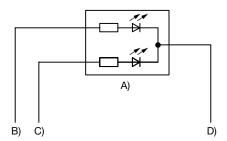


Drilling diagram

Drilling diagram

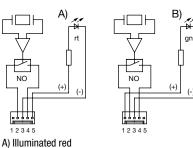
Diagrams

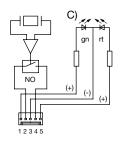
PSE PI



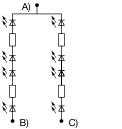
- E)
- A) Double-LED (2 colors, 3 pins) or simple LED (2 pins) B) Cable 1 (color 1 of the LED), Supply voltage
- C) Cable 2 (color 2 of the LED), Supply voltage
- D) Cable 3 (black), Mass
- E) Cable 4 and 5 (white), input and output PSE switch

PSE M22 RI with Quick Connect Terminal, 12/24 V





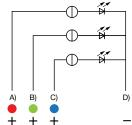
PSE M22 RI with Wires, 12/24 V

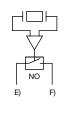


- A) Cable 5 (black), Common mass of both LED groups B) Cable 1 (color of the LEDs), Supply voltage first LED group
- C) Cable 2 (color of the LEDs), Supply voltage second LED group
- D) Cable 3 and 4 (white), Input and output PSE switch
- Lighting type Resulting Active Active Active terminal A) terminal B) terminal C) Color Multicolor Singlecolor Red Α Multicolor Singlecolor В Green Multicolor Singlecolor С Yellow

D)

B) Illuminated green C) Illuminated red/green PSE M22 / M30 RI RGB





- A) Cable 1 (color of the LED), Supply voltage B) Cable 2 (color of the LED), Supply voltage
- C) Cable 3 (color of the LED), Supply voltage
- D) Cable 4 (black), Common mass
- E) Cable 5/6 (white), Input and output PSE switch
- F) Cable 5/6 (white), Input and output PSE switch

Illumination options for RGB

Lighting type	Active terminal A)	Active terminal B)	Active terminal C)	Resulting Color
Multicolor Singlecolor	Α			Red 🛑
Multicolor Singlecolor		В		Green 🛑
Multicolor Singlecolor			С	Blue
Multicolor RGB Additive 2	Α	В		Yellow —
Multicolor RGB Additive 2	Α		С	Magenta 🛑
Multicolor RGB Additive 2		В	С	Cyan 🔵
Multicolor RGB Additive 3	Α	В	С	White 🔘

Marking

The last three digits in the order number define the lettering:		
001-076	Standard Lettering	
101-	Customized Lettering	

Lettering Colour of Laser Lettering

Material	Lettering Colour		
Stainless Steel	black	Filled letters	
Aluminum natural anodized	light grey	Filled letters	(only after customer approval)
Aluminum coloured anodized	light grey	Filled letters	

Order Index Lettering

Laser Marking					
001 = A	021 = U	041 =÷	061 = EIN		
002 = B	022 = V	042 = *	062 = AUS		
003 = C	023 = W	043 = =	063 = AUF		
004 = D	024 = X	044 = #	064 = AB		
005 = E	025 = Y	045 = ↔	065 = ON		
006 = F	026 = Z	046 = \$	066 = OFF		
007 = G	027 = 0	047 = →	067 = UP		
1 008 = H	028 = 1	048 = ←	068 = DOWN		
009 = I	029 = 2	049 = ↓	069 = HIGH		
010 = J	030 = 3	050 = ↑	070 = LOW		
011 = K	031 = 4	051 = %	071 = ON/OFF		
012 = L	032 = 5	052 = √	072 = START		
013 = M	033 = 6	053 = CTRL	073 = RESET		
014 = N	034 = 7	054 = RETURN	074 =		
015 = O	035 = 8	055 = SHIFT	075 = 🌣		
016 = P	036 = 9	056 = LOCK	076 =△		
017 = Q	037 =+	057 = STOP	077 =		
018 = R	038 =-	058 = ENTER			
019 = S	039 =.	059 = BACK			
020 = T	040 = x	060 = LINE			
Please note that the font size depends on the number of characters					

Variants

Mounting Diameter	Terminal	Housing Material, Torsion Protection	Colour of Housing	Actuator area	Illumination, LED	Config. Code	Order Number
22	Flexible wire	Aluminum ,yes	Alu natural	E	RI dotted, green, 24 VDC	PSE M 22 IV RI	1241.3334
22	Flexible wire	Aluminum ,yes	Alu natural	E	RI dotted, red / green, 24 VDC	PSE M 22 IV RI	1241.3335
22	Flexible wire	Stainless Steel ,no	ES natural	E	RI homogeneous, RGB, 5 - 28 VDC	PSE M 22 IV RI	3-100-525
22	Flexible wire	Aluminum ,no	Alu natural	F	non-illuminated	PSE M 22 IV	1241.3998

Nut with gasket are enclosed in the box.

Other mounting diameters, materials, colors, connections, supply voltages possible available on request. Special materials e.g. Marine grade stainless steel for use in salt and chlorinated environment on request.

The MOQ for standard laser lettering on standard variants is a packing unit.

5 VDC and 12 VDC RI variants on request (MOQ 500 pieces)

Availability for all products can be searched real-time: https://www.schurter.com/en/info-center/support-tools/stock-check-distributors

Legend:

Type: PSE

NO = normaly open

IV = prolonged signal

RU = PI = Point Illumination

RI = Ring Illumination

LE = Lettered

K = Plastics

Alu = Aluminium

ES = Stainless steel

F = Finger guidance

E = without finger guidance

Packaging unit

10 in box with insert or packed in air cushion bags





- Actuating elements in ESD safe packaging
- Screw nuts and sealing O-ring in a bag (enclosed in the box)

Accessories

Description



Connecting_Terminal_PSE Connecting Terminal



Power_Supply Power Supply IP42 for LED- and Illumination applications indoor $90\sim264$ VAC => 24 VDC 0.34 A 8 W