Voltage selector switch, 6 stages, serie-parallel, panel mounting



### Description

- Voltage Selector , 6 stages
- Series-parallel connections
- Solder terminals

# **Technical Data**

Ratings	IEC: 6.3 A / 250 VAC; 50 Hz		
	UL: 10 A / 250 VAC; 60 Hz		
	CSA: 6.3 A / 250 VAC; 60 Hz		
Mounting	Panel mount front side		
Attachment	Screw-on mounting		
Terminal	Solder		
Number of Stages	6		
Lifetime	300 operating cycles (without load)		
Degree of Protection	IP40		
Protection Class	Suitable for appliances with protection class II acc. to IEC 61140		
Allowable Operation Tempe- rature	-40 °C to 85 °C		
Climatic Category	25/85/21 acc. to IEC 60068-1		
Material: Socket	Thermoplastic, black, UL 94V-0		
Weight	12.4 g		

#### See below: Approvals and Compliances

#### References

Alternative: version for PCB mounting SWZ2 (Print)

#### Weblinks

pdf data sheet, html datasheet, General Product Information, Approvals, Distributor-Stock-Check, Detailed request for product

Solderability	350 °C / 2 sec acc. to IEC 60068-2-20, Test Ta, method 2
Resistance to Soldering Heat	350 °C / 10 sec acc. to IEC 60068-2-20, Test Tb, method 2
Insulation Resistance	> 10'000MΩ (500VDC; 1min)
Contact Resistance	< 10 mΩ at 20 mV
Dielectric Strength	> 2kVAC between L-N > 4kVAC between L/N-PE (1min; 50Hz)
Clearance and Creepage Di- stance	> 3mm > 8mm between L/N-PE
Resistance to Vibration	acc. to IEC 60068-2-6, test Fc
Panel Thickness S	max 4 mm

#### **Approvals and Compliances**

Detailed information on product approvals, code requirements, usage instructions and detailed test conditions can be looked up in Details about Approvals

SCHURTER products are designed for use in industrial environments. They have approvals from independent testing bodies according to national and international standards. Products with specific characteristics and requirements such as required in the automotive sector according to IATF 16949, medical technology according to ISO 13485 or in the aerospace industry can be offered exclusively with customer-specific, individual agreements by SCHURTER.

#### Approvals

The approval mark is used by the testing authorities to certify compliance with the safety requirements placed on electronic products. Approval Reference Type: SWZ

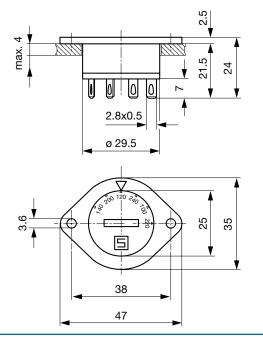
Approval Logo	Certificates	Certification Body	Description
10	VDE Approvals	VDE	Certificate Number:
<b>A1</b> °	UL Approvals	UL	UR File Number: E72661
\$ <del>}</del>	CSA Approvals	CSA	CSA Certification Record: LR45945

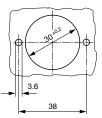
# SWZ1 (Frontpl)

Dimension [mm]

Product standards	a <b>rds</b> Is that are referenced			
Organization	Design	Description		
(Ψ.)	Designed according to	UL 508	Industrial control equipment	
CSA Group	Designed according to	CSA C22.2 no. 55	Industrial Control Equipment	
Application sta	ndards			
Application standa	ards where the product can be used			
Organization	Design	Standard	Description	
IEC	Suitable for applications acc.	IEC/UL 62368-1	Audio/video, information and communication technology equipment - Part 1: Safety requirements	
Compliances				
	blies with following Guide Lines			
Identification	Details	Initiator	Description	
CE	CE declaration of conformity	SCHURTER AG	The CE marking declares that the product complies with the applicable requirements laid down in the harmonisation of Community legislation on its affixing in accordance with EU Regulation 765/2008.	
UK CA	UKCA declaration of conformity	SCHURTER AG	The UKCA marking declares that the product complies with the applicable requirements laid down in the British Amendment of Regulation (EC) 765/2008.	
REACH	REACH	SCHURTER AG	On 1 June 2007, Regulation (EC) No 1907/2006 on the Registration, Evaluation, Authorization and Restriction of Chemicals 1 (abbreviated as "REACH") entered into force.	

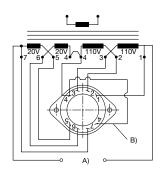
47 mm Panel mounting hole





# Diagrams

Reverse view



A) Power mainsB) External connection

, .....

# All Variants

	Letterings				Order Number	
Stage 1	Stage 2	Stage 3	Stage 4	Stage 5	Stage 6	
150	220	130	260	110	240	0033.3501
	220	120	240	110		0033.3502
	115	230				0033.3503
130	220	120	240	110	230	0033.3504
140	200	120	240	100	220	0033.3505
127	200	115	240	100	220	0033.3510
						0033.3514
	220	130		110	240	0033.3518
		110	220			0033.3522
0	220	120	0	100	230/240	0033.3527
100	240		220	120		0033.3530
130	200	115	230	100	215	0033.3539
	200	120	240	100		0033.3547
100	0	117	220	100	240	0033.3549
140	200	120	240	100	230	0033.3553
		120	240	100	220	0033.3555
140	200	120	230/240	100	220/230	0033.3558
127	220	115	240	110	230	0033.3560

Availability for all products can be searched real-time: https://www.schurter.com/en/info-center/support-tools/ stock-check-distributors

25 Pcs

**Packaging Unit** 

Circuit Protection

SCHURTER | 3 |

ELECTRONIC COMPONENTS