Circuit Breaker for Equipment thermal, Rotary knob actuation, 3 poles





Thermal circuit breaker Rotary Switch, 3-pole Standard version



Approvals and Compliances

Description

- Thermal circuit breaker,
- Supplementary protector for general industrial use
- Positively trip-free release
- Method of operation acc. to IEC: S-type
- Bezel / knob snap-on

Unique Selling Proposition

- Easy actuation with gloves

Applications

- Power tools
- Industrial appliances
- Equipment for construction
- Cleaning equipment
- Commercial and household kitchen appliances

References

Available without bezel/knob for customized front panel design Last order date: 31.01.2024 Last order date: 15.12.2023

Weblinks

pdf data sheet, html datasheet, General Product Information, Distributor-Stock-Check, Detailed request for product, Product News

Technical Data

Rated Voltage AC	415 Y VAC / 240 VAC
Rated current range AC	0.05 - 12 A
Conditional short circuit capa-	IEC 60934: 0.0512 A: 2 kA @ 415
city Inc	VAC
Degree of Protection	front side IP40 acc. to IEC 60529
Dielectric Strength	50 Hz: > 2.5 kV
	Impulse 1.2/50 µs: > 4 kV
Insulation Resistance	$500\text{VDC} > 100\text{M}\Omega$
Lifetime	mechanical 50'000 switching cycles
	AC: 1 x lr, cos φ 0.6:
	50'000 switching cycles
	DC: 1 x lr,:
	50'000 switching cycles

Overload	<u>IEC: min. 40 trips@ 6 x Ir, cos φ 0.6</u>		
	: min. 50 trips@ 1.5 x Ir, cos φ 0.75		
Allowable Operation Temp.	-30 °C to 60 °C		
Storage Temperature	-40 °C to 60 °C		
Vibration Resistance	± 0.75 mm @ 10 - 60 Hz acc. to IEC 60068-2-6, test Tc 10 G @ 60 - 500 Hz acc. to IEC 60068-2-6, test Tc		
Shock Resistance	30 G / 18 ms acc. to IEC 60068-2-27, test Ea		
Tripping Type	Thermal		
Actuation Type	Rotary Knob		
Weight	75 g g		

Approvals and Compliances

Detailed information on product approvals, code requirements, usage instructions and detailed test conditions can be looked up in Details about Approvals

SCHURTER products are designed for use in industrial environments. They have approvals from independent testing bodies according to national and international standards. Products with specific characteristics and requirements such as required in the automotive sector according to IATF 16949, medical technology according to ISO 13485 or in the aerospace industry can be offered exclusively with customer-specific, individual agreements by SCHURTER.

Approvals

The approval mark is used by the testing authorities to certify compliance with the safety requirements placed on electronic products. Approval Reference Type: TA35

Approval Logo	Certificates	Certification Body	Description
_O ^V E	VDE Approvals	VDE	VDE Certificate Number: 40019754
c SU °us	UL Approvals	UL	UR File Number: E71572
(W)	CCC Approvals	CCC	CCC Certificate Number: 2020970307001846

Product standards

Product standards that are referenced

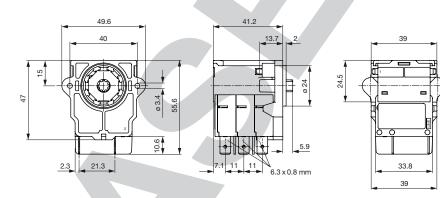
Organization	Design	Standard	Description
<u>IEC</u>	Designed according to	IEC 60934	Circuit-breakers for equipment (CBE)
(UL)	Designed according to	UL 1077	Standard for Supplementary Protectors for Use in Electrical Equipment
CSA Group	Designed according to	CSA C22.2 No. 235	Supplementary Protectors
(1)	Designed according to	GB 17701	Circuit-breaker for equipment

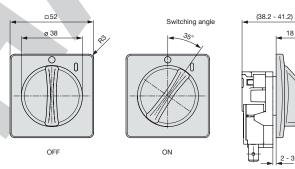
Compliances

The product complies with following Guide Lines

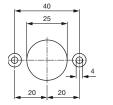
Identification	Details	Initiator	Description
C€	CE declaration of conformity	SCHURTER AG	The CE marking declares that the product complies with the applicable requirements laid down in the harmonisation of Community legislation on its affixing in accordance with EU Regulation 765/2008.
UK CA	UKCA declaration of conformity	SCHURTER AG	The UKCA marking declares that the product complies with the applicable requirements laid down in the British Amendment of Regulation (EC) 765/2008.
RoHS	RoHS	SCHURTER AG	Directive RoHS 2011/65/EU, Amendment (EU) 2015/863
50	China RoHS	SCHURTER AG	The law SJ / T 11363-2006 (China RoHS) has been in force since 1 March 2007. It is similar to the EU directive RoHS.
REACH	REACH	SCHURTER AG	On 1 June 2007, Regulation (EC) No 1907/2006 on the Registration, Evaluation, Authorization and Restriction of Chemicals 1 (abbreviated as "REACH") entered into force.

Dimension [mm]





Cut out





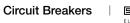
Assembly Instructions





Approvals

Approval	Rated current	Rated Voltage AC	Rated Voltage DC
UL 1077	0.0512 A	415 Y / 240 V	-
CSA C22.2 235	0.0512 A	415 Y / 240 V	-
IEC 60934	0.0512 A	415 Y / 240 V	-
GB 17701	0.0512 A	415 Y / 240 V	-



Typical internal resistance per pole

rypical internal resistance per pole						
Rated Current [A]	Internal Resistance [Ω]					
0.05	200.000					
0.1	70.000					
0.5	2.750					
1.0	0.720					
1.5	0.340					
2.0	0.187					
2.5	0.115					
2.8	0.089					
3.0	0.059					
4.0	0.059					
5.0	0.044					
6.0	0.028					
7.0	0.0142					
8.0	0.0142					
10.0	0.0109					
12.0	0.0086					
13.0 *	0.0072					
14.0 *	0.0072					
15.0 *	0.0056					
16.0 *	0.0056					
18.0 *	0.0052					
20.0 *	0.0052					
* 3-Pole max. 12 A						

Effect of ambient temperature

The units are calibrated for an ambient temperature of +23°C. To determine the rated current for a lower or higher ambient temperature, use a correction factor (typical value) from the table below:

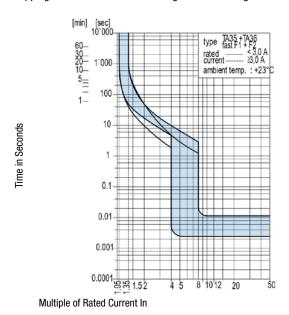
Ambient Temperature [°C]	Correction factor
-30	0.76
-20	0.81
0	0.90
+23	1.00
+40	1.06
+50	1.10
+60	1.14

Example: Rated current = 5 A, Environmental temperature = 50 °C, --> Correction factor = 1.10, Resulting current = 5.2 A --> Round to next higher rated current: 6 A



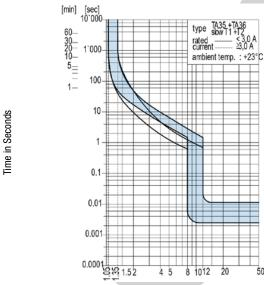
Time-Current-Curves

Tripping Characteristics thermal magnetic fast acting



Ambient temperature +23°

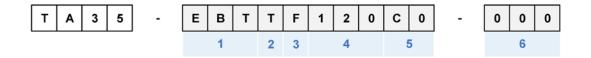
Tripping Characteristics thermal magnetic time lag

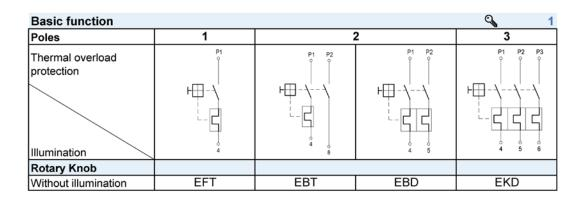


Multiple of Rated Current In

Ambient temperature +23°

Order number key





Front- & Actuation color			Q ₀	2
Front Bezel	Rotary Knob			
black	black	=	Т	
without bezel	without knob	=	N	

Front bezel legend, marking			Q ₀	3
Surface	Symbol			
relief recessed	I 0	=	F	
no marking	no symbol	=	Ν	

Rated cu		A] ad protection						Q	4
In		Q	ln	Q	In		Q	In	Q
0.05 A	=	Z05	1.0 A	= J10	4.0 A	=	040	14.0 A* =	140
0.10 A	=	J01	1.2 A	= J12	5.0 A	=	050	15.0 A* =	150
0.20 A	=	J02	1.5 A	= J15	6.0 A	=	060	16.0 A* =	160
0.30 A	=	J03	2.0 A	= J20	7.0 A	=	070	18.0 A* =	180
0.40 A	=	J04	2.5 A	= J25	8.0 A	=	080	20.0 A* =	200
0.50 A	=	J05	3.0 A	= 030	10.0 A	=	100		
0.80 A	=	J08	3.5 A	= 035	12.0 A	=	120		

^{* 3-}Pole max. 12 A

Special marking (XXX = placehoder)

Features		Q	5
Standard/ no features	=	C0	
Special marking		Q	6
Standard/ no special marking	=	000	

XXX

Variants

Designation	Order Number
TA35 Drehknopf 3Pol, 12 A, Snap-in version, Quick connect terminals 6.3 x 0.8 mm, 415 Y VAC, 3-pole, Circuit Breakers	4435.0075
TA35 Drehknopf 3Pol, 10 A, Snap-in version, Quick connect terminals 6.3 x 0.8 mm, 415 Y VAC, 3-pole, Circuit Breakers	4435.0452

Availability for all products can be searched real-time: https://www.schurter.com/en/info-center/support-tools/stock-check-distributors

