Connectors (Inlets/Outlets) https://www.schurter.com /PG07

IEC Appliance Outlet F, Snap-in Mounting, Front Side, IDC Terminal



Arrangement "cross" (wires cross to pin axis)





Type 6610-5 with integrated Light Pipe



Description

- Panel mount :
- Snap-in version , front side
- Connector , Pin temperature 70 °C , Protection class I
- Wire gauge 1-1.5mm²/1.5mm²/2.5mm²/14AWG/12AWG
- IDC terminals acc. to IEC 60998-2-3 for solid wires

Unique Selling Proposition

- IDC terminals for efficient wiring
- Significant reduces labor costs
- Cross and along orientation
- Ideal for PDU applications

Arrangement "along", view from rear side (wires along to pin axis)

See below: Approvals and Compliances

Characteristics

- Protection cover can be used as wire press
- Live contact available as IDC, solder or quick connect terminal
- Suitable for use in equipment according to IEC/UL 62368-1

Other versions on request

- UL approval for AWG 16 | Versions for other wire gauges

References

Alternative: version for 16 A (20 A) Alternative: version with integrated light pipes 6610-5; 4710

Weblinks

pdf data sheet, html datasheet, General Product Information, Approvals, Distributor-Stock-Check, Accessories, Mounting instruction, Detailed request for product, Landing Page, Video

Newly available variants corresponding to V-Lock mating cordset. The connector is equipped with a notch intended for use with the latching cordset. The cord latching system prevents against accidental removal of the cordset.

Technical Data

lecilital Data			
Ratings IEC	10A / 250VAC; 50Hz	Appliance inlet/-outlet	F acc. to IEC 60320-3
Ratings UL/CSA	15A / 250VAC; 60Hz		UL 60320-1, CSA C22.2 no. 60320-1
Allowable Operation Tempe-	-25 °C to 70 °C		(for cold conditions) pin-temperature 70
rature			°C, 10A, Protection Class I
IP-Protection	front side IP40 acc. to IEC 60529		
Protection against electric	Suitable for appliances with protection		
shock	class I acc. to IEC 61140		
Terminal	IDC terminals		
Panel Thickness S	Snap-in,0.8/1/1.2/1.5/2/2.5/3.0 mm		
	(other on request)		
Material: Housing	Thermoplastic, black, UL 94V-0		

Approvals and Compliances

Detailed information on product approvals, code requirements, usage instructions and detailed test conditions can be looked up in Details about Approvals

SCHURTER products are designed for use in industrial environments. They have approvals from independent testing bodies according to national and international standards. Products with specific characteristics and requirements such as required in the automotive sector according to IATF 16949, medical technology according to ISO 13485 or in the aerospace industry can be offered exclusively with customer-specific, individual agreements by SCHURTER.

Approvals

The approval mark is used by the testing authorities to certify compliance with the safety requirements placed on electronic products. Approval Reference Type: 6610

Approval Logo	Certificates	Certification Body	Description
10	VDE Approvals	VDE	Certificate Number: 40035679
c AL us	UL Approvals	UL	UR File Number: E103791
	CCC Approvals	CCC	CCC Certificate Number: 2010010204418560

Product standards

Product standards that are referenced

	Organization	Design	Standard	Description		
	IEC	Designed according to	IEC 60320-1	Appliance couplers for household and similar general purposes		
	IEC	Designed according to	IEC 60320-3	Appliance couplers for household and similar general purposes		
	(UL	Designed according to	UL 60320-1	Standard for Attachment Plugs and Receptacles		
	CSA Group	Designed according to	CSA C22.2 no. 60320-1	General Use Receptacles, Attachment Plugs, and Similar Wiring Devices		

Application standards

Application standards where the product can be used

Organization	Design	Standard	Description
IEC,	Suitable for applications acc.	IEC/UL 62368-1	Audio/video, information and communication technology equipment - Part 1: Safety requirements

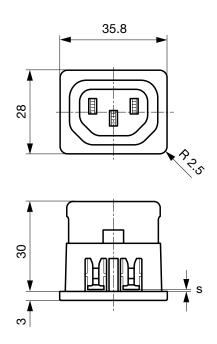
Compliances

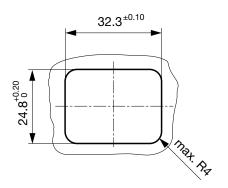
The product complies with following Guide Lines

Identification	Details	Initiator	Description
CE	CE declaration of conformity	SCHURTER AG	The CE marking declares that the product complies with the applicable requirements laid down in the harmonisation of Community legislation on its affixing in accordance with EU Regulation 765/2008.
UK CA	UKCA declaration of conformity	SCHURTER AG	The UKCA marking declares that the product complies with the applicable requirements laid down in the British Amendment of Regulation (EC) 765/2008.
RoHS	RoHS	SCHURTER AG	Directive RoHS 2011/65/EU, Amendment (EU) 2015/863
©	China RoHS	SCHURTER AG	The law SJ / T 11363-2006 (China RoHS) has been in force since 1 March 2007. It is similar to the EU directive RoHS.
REACH	REACH	SCHURTER AG	On 1 June 2007, Regulation (EC) No 1907/2006 on the Registration, Evaluation, Authorization and Restriction of Chemicals 1 (abbreviated as "REACH") entered into force.
√ -Lock		SCHURTER AG	V-Lock system are based on a matching plug-dose combination. The connector is equipped with a notch intended for use with the latching cordset. The cord latching system prevents against accidental removal of the cordset.

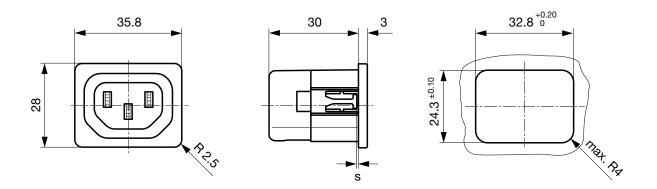
Dimensions [mm]

Version "cross" (wires cross to pin axis) L/N/PE: IDC terminals

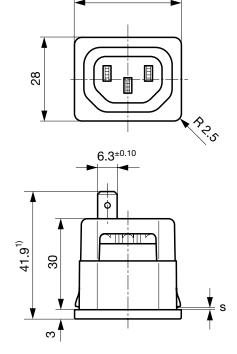




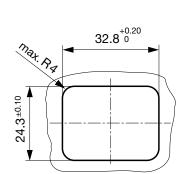
Version "along" (wires along to pin axis) L/N/PE: IDC terminals

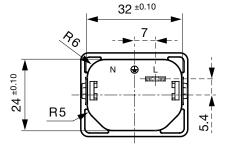


1) Other options: Quick connect terminal 4.8x0.8: 40.3 mm Solder terminal: 40.9 mm



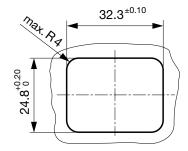
35.8

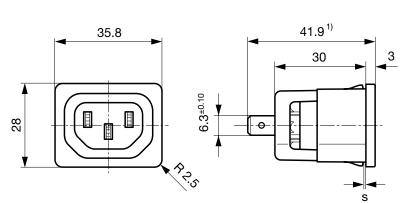


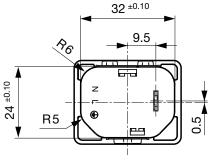


Version "along" (wires along to pin axis) N/PE: IDC terminals, L: quick connect or solder terminal

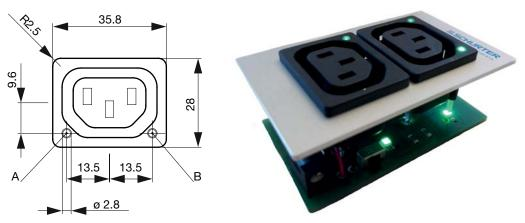
1) Other options:	
Quick connect terminal 4.8x0.8:	40.3 mm
Solder terminal:	40.9 mm







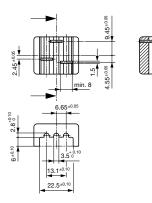
Version "cross" (wires cross to pin axis) N/PE: IDC terminals, L: quick connect or solder terminal Light Pipe integration



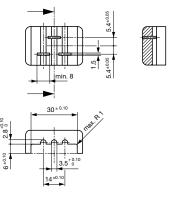
The integration of light pipes in the appliance outlet provides status indication in smart PDUs. See Light Pipe Microsite for more information. http://lightpipe.schurter.com/

Assembly Instructions

Wire press version "cross"







- The above mentioned dimensions are recommended when using an assembly tool.

When using an assembly tool, we recommend the above-mentioned dimensions.
Use the cover or an assembly tool, to push the wires into the IDC terminals.
The assembly force depends on the wire used and may require as much as 900 N.
Press the wires into the IDC terminals until the wires touch with the plastic socket of the 6610 when using a tool.

When using the cover be sure that it is properly mounted.
The maximum diameter of the wire (including insulation) is 3.6 mm for along, 3.5 mm for cross version.
The correct installation of the wires is essential for proper function of the 6610 in the end equipment.

Variants

Alignment 1)	Conductor cross section	Panel Thickness s [mm]	Terminal type live contact	Color	V-Lock	MOQ	Order Number
along	1.0 mm ²	2.5	IDC terminals	black	٠	50	6610.3016.03
along	1.5 mm² / 14 AWG	1.5	IDC terminals	black		50	6610.5014
along	1.5 mm² / 14 AWG	1.5	IDC terminals	black	٠	50	6610.5014.03
along	1.5 mm² / 14 AWG	2	IDC terminals	black		50	6610.5015
along	2.5 mm² / 12 AWG	0.8	IDC terminals	black		50	6610.1011
along	2.5 mm² / 12 AWG	1	IDC terminals	black		50	6610.1012
along	2.5 mm² / 12 AWG	1.2	IDC terminals	black		50	6610.1013
along	2.5 mm² / 12 AWG	1.5	IDC terminals	black		50	6610.1014
along	2.5 mm² / 12 AWG	2	IDC terminals	black		50	6610.1015
along	2.5 mm² / 12 AWG	2	IDC terminals	black	٠	50	6610.1015.03
along	2.5 mm² / 12 AWG	2.5	IDC terminals	black		50	6610.1016
along	2.5 mm² / 12 AWG	3	IDC terminals	black		50	6610.1017
along	2.5 mm² / 12 AWG	1.5	Quick connect terminal 4.8 x 0.8 mm	black		50	6610.1354
along	2.5 mm² / 12 AWG	1.5	Quick connect terminal 4.8 x 0.8 mm	black	٠	50	6610.1354.03
along	2.5 mm² / 12 AWG	1.5	Quick connect terminal 6.3 x 0.8 mm	black		50	6610.1254

Alignment 1)	Conductor cross section	Panel Thickness s [mm]	Terminal type live contact	Color	V-Lock	MOQ	Order Number
along	2.5 mm ² / 12 AWG	1.5	Quick connect terminal 6.3 x 0.8 mm	black	•	50	6610.1254.03
along	2.5 mm ² / 12 AWG	1.5	Solder	black		50	6610.1154
cross	1.5 mm ² / 14 AWG	1	IDC terminals	black		50	6610.6012
cross	1.5 mm ² / 14 AWG	1.5	IDC terminals	black		50	6610.6014
cross	1.5 mm ² / 14 AWG	1.5	Quick connect terminal 6.3 x 0.8 mm	black		50	6610.6254
cross	2.5 mm ² / 12 AWG	1	IDC terminals	black		50	6610.2012
cross	2.5 mm ² / 12 AWG	1.2	IDC terminals	black		50	6610.2013
cross	2.5 mm ² / 12 AWG	1.5	IDC terminals	white	•	1000	3-111-442
cross	2.5 mm ² / 12 AWG	1.5	IDC terminals	black		50	6610.2014
cross	2.5 mm ² / 12 AWG	1.5	IDC terminals	black	•	50	6610.2014.03
cross	2.5 mm ² / 12 AWG	2	IDC terminals	black		50	6610.2015
cross	2.5 mm ² / 12 AWG	2.5	IDC terminals	black		50	6610.2016
cross	2.5 mm ² / 12 AWG	3	IDC terminals	black		50	6610.2017
cross	2.5 mm ² / 12 AWG	1.5	Quick connect terminal 6.3 x 0.8 mm	black		50	6610.2254
cross	2.5 mm ² / 12 AWG	1.5	Solder	black		50	6610.2154

Availability for all products can be searched real-time: https://www.schurter.com/en/info-center/support-tools/stock-check-distributors

Articles with 1 mm² only with ENEC approval. Outer diameter of wire (including insulation) max. 3.5 / 3.6 mm.

1) The alignment describes whether the wires are along or across to the connector pin axis.

Packaging unit 50 Pcs

Accessories

Description



Cord_retaining_kits Cord retaining strain relief

Flat head, E	4700.0005
Flat head, G	4700.0007

Mating Inlets/Plugs

Category / Description

Plug Overview complete



4732, Mounting: Power Cord, Plug: IEC E, Cable	4732	
4735, Mounting: Power Cord, Plug: IEC E, Cable	4735	
9009, Mounting: Plug: IEC E, Screw clamps	9009	
4733, Mounting: Power Cord, Plug: IEC E, Cable	4733	
4736, Mounting: Power Cord, Plug: IEC E, Cable	4736	

Mating Inlets/Plugs shuttered

Interconnection Cord Overview complete



VAC13KS, Interconnection, V-Lock cord retaining, 0.6 m, Connector IEC C13, H05VV-F3G0.75 / SVT 3x18 AWG, black	3-100-354
VAC13KS, Interconnection, V-Lock cord retaining, 3.0 m, Connector IEC C13, SVT 3x18 AWG, black	3-100-361
VAC13KS, Interconnection, V-Lock cord retaining, 1.8 m, Connector IEC C13, H05VV-F3G0.75 / SVT 3x18 AWG, black	3-100-734
VAC13KS, Interconnection, V-Lock cord retaining, 2.0 m, Connector IEC C13, H05VV-F3G0.75 / SVT 3x18 AWG, black	6051.2007
VAC13KS, Interconnection, V-Lock cord retaining, 1.5 m, Connector IEC C13, H05VV-F3G0.75, black	6051.2067

The specifications, descriptions and illustrations indicated in this document are based on current information. All content is subject to modifications and amendments. Information furnished is believed to be accurate and reliable. However, users should independently evaluate the suitability and test each product selected for their own applications.