#### 1-stage filter with 3-phase CEE connector





See below:

# **Approvals and Compliances**

#### **Description**

- 3 Phase CEE Connector with Filter
- Easy and time saving handling

#### **Unique Selling Proposition**

- First CEE power entry module with EMC filter
- Easy prewired solution
- Universal flange for front or rear mounting
- Optimal filter position direct on the power entry

### **Applications**

- Protection against interference voltage from the mains
- Possible interferences generated in the equipment are strongly attenu-
- Suitable for equipment with detachable power cord Last order date: 30.03.2025

Last delivery date: 30.06.2025

pdf data sheet, html datasheet, General Product Information, Approvals, Distributor-Stock-Check, Detailed request for product, Microsite

	Data

Rated Current	16 - 32 A @ Ta 40°C				
Rated voltage	277/480 VAC, 50/60 Hz				
Approval for	16 - 32 A / 277/480 VAC				
Overload Current	1.5 x Ir for 1 minute, per hour				
Leakage Current industrial < 10 mA (440 V / 50 Hz)					
Dielectric Strength	277/480 VAC:				
	2.25 kVDC between L-L				
	1.7 kVDC between L-N				
	3 kVDC between L-PE				
	Test voltage 2 sec				
Number of Filter Stages	1-stage				
Weight	1.4 kg				
Material: Housing	Metal				
Sealing Compound	UL 94V-0				

Mounting	Screw-on mounting on chassis			
Terminal	Screw clamps			
Operating Temperature	-40 °C to 85 °C			
Climatic Category	40/085/21 acc. to IEC 60068-1			
Degree of Protection	IP20 acc. to IEC 60529			
Protection Class	Suitable for appliances with protection class I acc. to IEC 61140			
MTBF	> 200'000h acc. to MIL-HB-217 F			

#### **Approvals and Compliances**

Detailed information on product approvals, code requirements, usage instructions and detailed test conditions can be looked up in Details about Approvals

SCHURTER products are designed for use in industrial environments. They have approvals from independent testing bodies according to national and international standards. Products with specific characteristics and requirements such as required in the automotive sector according to IATF 16949, medical technology according to ISO 13485 or in the aerospace industry can be offered exclusively with customer-specific, individual agreements by SCHURTER.

### **Approvals**

The approval mark is used by the testing authorities to certify compliance with the safety requirements placed on electronic products. Approval Reference Type: FMAD CEE

Approval Logo	Certificates	Certification Body	Description
14	SEMKO Approvals	SEMKO	Certificate Number: SE/09137-4
	UL Approvals	UL	UR File Number: E72928

# **Application standards**

Application standards where the product can be used

Organization	Design	Standard	Description
<u>IEC</u>	Suitable for applications acc.	IEC/UL 62368-1	Audio/video, information and communication technology equipment - Part 1: Safety requirements

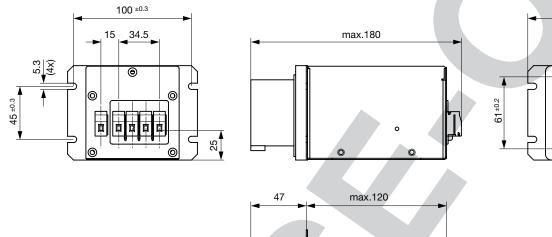
# Compliances

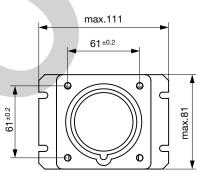
The product complies with following Guide Lines

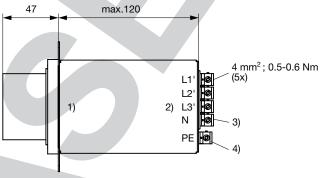
Identification	Details	Initiator	Description
CE	CE declaration of conformity	SCHURTER AG	The CE marking declares that the product complies with the applicable requirements laid down in the harmonisation of Community legislation on its affixing in accordance with EU Regulation 765/2008.
UK CA	UKCA declaration of conformity	SCHURTER AG	The UKCA marking declares that the product complies with the applicable requirements laid down in the British Amendment of Regulation (EC) 765/2008.
RoHS	RoHS	SCHURTER AG	Directive RoHS 2011/65/EU, Amendment (EU) 2015/863
<b>©</b>	China RoHS	SCHURTER AG	The law SJ / T 11363-2006 (China RoHS) has been in force since 1 March 2007. It is similar to the EU directive RoHS.
REACH	REACH	SCHURTER AG	On 1 June 2007, Regulation (EC) No 1907/2006 on the Registration, Evaluation, Authorization and Restriction of Chemicals 1 (abbreviated as "REACH") entered into force.

# Dimension [mm]

Case QT1

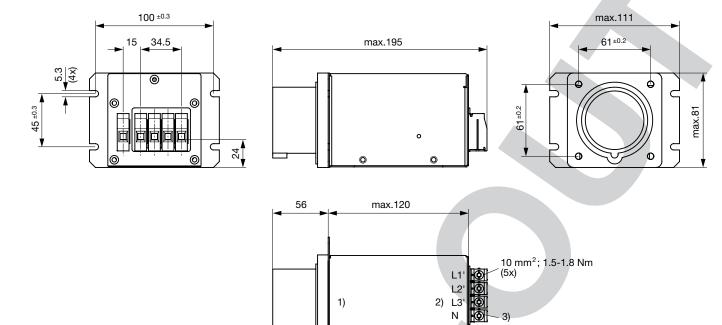






- 1) Line 2) Load
- 3) Blue
- 4) Yellow-Green

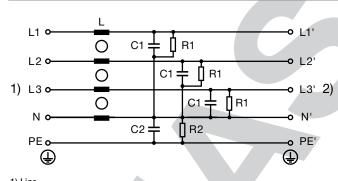
Case QT3



1)

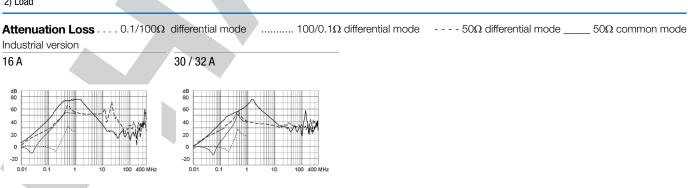
- 1) Line
- 2) Load
- 3) Blue
- 4) Yellow-Green

# **Diagrams**



1) Line

2) Load



# **Variants**

Rated Current @ Ta 50°C (40°C) [A]	Rated Voltage [VAC]	Powerloss @ 25°C, 50Hz [W]	Leakage Current @ 400VAC, 50Hz	Weight [kg]	Screw clamps [mm2] 2)	Housing	Packaging unit	Order Number
16	240/415	5.6	10	1.3 kg	4	QT1	1	FMAD-T4QT-1660.EU
30	277/480	4.3	10	1.4 kg	10	QT3	1	FMAD-T4QT-3060.US
32	240/415	4.9	10	1.4 kg	10	QT3	1	FMAD-T4QT-3260.EU

Availability for all products can be searched real-time: https://www.schurter.com/en/info-center/support-tools/stock-check-distributors

<sup>2)</sup> Maximum conductor cross section (wire gauge) to be used; a comparative table for AWG and mm² values can be found in the general product information https://www.schurter.com/en/FAQ#10



**EMC Products** 

<sup>1)</sup> Leakage current according IEC 60939-1