Momentary Action Switches https://www.schurter.com /PG09

LDT/LDS

Frontpanel Switch / Momentary or Latching, Medium Stroke, 10 mm



Frontpanel Switch 10 mm green round, illuminated



Frontpanel Switch 10 mm green round



Frontpanel Switch 10 mm green square

See below: Approvals and Compliances

Weblinks

pdf data sheet, html datasheet, General Product Information, CAD-Drawings, Product News, Detailed request for product

Description

- Available in version square or round in different colours
- non-illuminated or illuminated
- 1- or 2-pole Frontpanel and PCB Mounting
- Solder / THT / solder lugs

Unique Selling Proposition

- Absolute reliability and simple assembly
- Compact design with very small mounting depth
- Good illumination

Technical Data

Electrical Data				
Switching Voltage	min. 100 mVAC/DC,max. 48 VAC / 48 VDC			
Switching current	max. 200 mA			
Lifetime	> 100'000 actuations at Rated Swit- ching Capacity 1.2 W			
Contact Resistance	< 20 mΩ			
	$< 25 \text{ m}\Omega$ after lifetime			
Insulation Resistance	> 10'000 MΩ			
Duration of Bounce	Bounce typ. 0.5 ms			
Mechanical Data				
Actuating Force	1.2 ± 0.6 N			
Actuating Travel	1.3 ± 0.5 mm			
End Actuating Travel	$2.9 \pm 0.5 \text{ mm}$			
End Stop Strength	> 50 N			
Lifetime	> 100'000 actuations			

Climatical Data					
Operating Temperature	illuminated -25 °C to 60 °C				
	Non-illuminated -25 °C to 85 °C				
Storage Temperature	illuminated -25 °C to 60 °C				
0	Non-illuminated -25 °C to 85 °C				
IP-Protection	IP40				
Other Data					
Solderability	235 °C / 2 sec (IEC 60068-2-20 Test Ta				
	Method 1)				
Resistance to Soldering Heat	260 °C / 5 sec (IEC 60068-2-20 Test Tb				
	Method 1A)				
Material					
Socket	Thermoplastic (PES)				
Button	Thermoplastic (PC)				
Contact	CuZn37 5 µm Ag				
Contact spring	CuBe37 5 µm Ag				
Terminals	CuZn37 4 µm SN Pb 40				

Approvals and Compliances

Detailed information on product approvals, code requirements, usage instructions and detailed test conditions can be looked up in Details about Approvals

SCHURTER products are designed for use in industrial environments. They have approvals from independent testing bodies according to national and international standards. Products with specific characteristics and requirements such as required in the automotive sector according to IATF 16949, medical technology according to ISO 13485 or in the aerospace industry can be offered exclusively with customer-specific, individual agreements by SCHURTER.

Application standards

Application standards where the product can be used

Organization	Design	Standard	Description
IEC	Suitable for applications acc.	IEC/UL 62368-1	Audio/video, information and communication technology equipment - Part 1: Safety requirements

Compliances

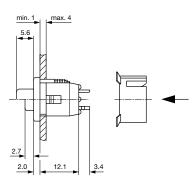
The product complies with following Guide Lines

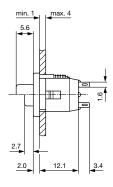
Identification	Details	Initiator	Description			
	RoHS	SCHURTER AG	Directive RoHS 2011/65/EU, Amendment (EU) 2015/863			
©	China RoHS	SCHURTER AG	The law SJ / T 11363-2006 (China RoHS) has been in force since 1 March 2007. It is similar to the EU directive RoHS.			
REACH	REACH	SCHURTER AG	On 1 June 2007, Regulation (EC) No 1907/2006 on the Registration, Evaluation, Authorization and Restriction of Chemicals 1 (abbreviated as "REACH") entered into force.			

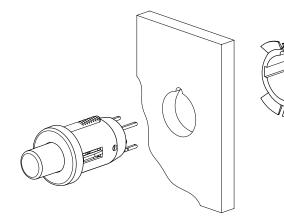
Dimension [mm]

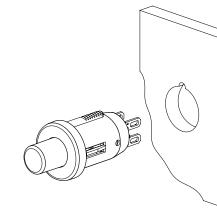
Small button

Small button with solder lugs



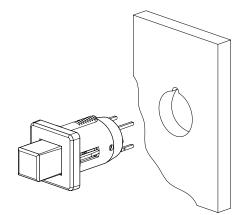




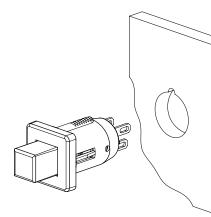




Small button







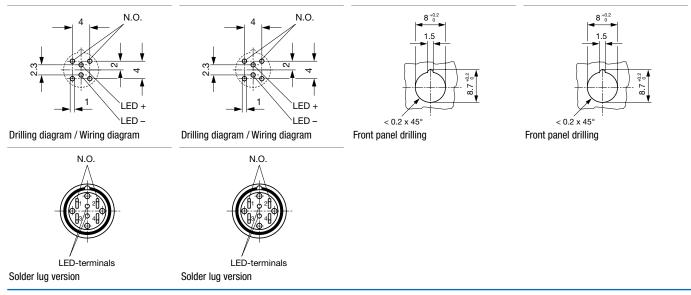


Small button

Small button with solder lugs

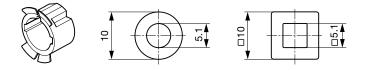
Small button with solder lugs

Dimension



Assembly Instructions

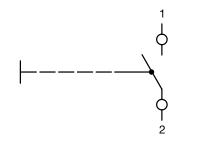
Securing clip, round bezel button, square betel button



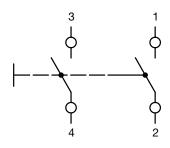
Necessary for front panel mounting

Diagrams

NO 1 pole



NO 2 pole



Order number key

L D S - B - BK	- RD - RD	C - A - 8 9	0
Туре		C,	1
LDS	=	LDS	
LDT	=	LDT	
Bezel style		C,	2
Round	=	А	
Square	=	В	
Bezel color		C,	3
Black	=	BK	
White	=	WT	
Grey	=	GY	
Illumination color		0	4
None	=	00	
Yellow	=	YL	
Green	=	GN	
Red-Green	=	RG	
Actuator color		C,	5
Black	=	BK	
White	=	WT	
Grey	=	GY	
Yellow	=	YL	
Green	=	GN	
Red	=	RD	
Orange	=	OR	
Blue	=	BL	
Soldering type		C,	6
THT	=	Т	
Manual soldering	=	М	
Switch function		0	7
NO	=	NO	
NC	=	NC	
NO/NC	=	NX	
Accessories		C,	8
None	=	0	
Securing clip	=	SC	
Contact configuration	1		9
SPST	=	A	5
DPST	=	B	
	-		
Customer specific type	pe	C,	10
Standard	=	0	
Customized	=	С	

Variants

Туре	Number of Poles	Terminal	Form	Illumination	Color Button	Color LED	Color Bezel	Securing clip ¹⁾	Bestellnummer
Momentary	1-pole	Solder lugs	round		red	-	black	•	0041.8841.3107
Momentary	1-pole	Solder lugs	round		black	-	black	•	0041.8841.7107
Latching	2-pole	Solder lugs	round	•	red	red	black	•	0041.8857.3117
Latching	2-pole	Solder lugs	round	•	green	green	black	•	0041.8857.5127
Momentary	1-pole	Solder / THT	round		red	-	black		0041.9141.3107
Momentary	1-pole	Solder / THT	round	•	red	red	black		0041.9146.3117
Momentary	1-pole	Solder / THT	round	•	green	green	black		0041.9146.5127
Latching	1-pole	Solder / THT	round	•	red	red	black		0041.9156.3117
Latching	1-pole	Solder / THT	round	•	green	green	black		0041.9156.5127
Securing clip	-	-	-		-	-	-		0850.9242

With the illuminated version, the small button is transparent

¹⁾Securing clip is included for solder lug version

Availability for all products can be searched real-time: https://www.schurter.com/en/info-center/support-tools/stock-check-distributors

Packaging unit

100 pcs