Circuit Breaker for Equipment thermal, Threaded neck type, Reset type, Quick connect terminals



See below:

Approvals and Compliances

Description

- Threaded neck type
- Thermal circuit breaker
- 1-pole
- Reset type
- Quick connect terminals 2.8 x 0.8 mm

Unique Selling Proposition

- Compact design

Technical Data

- Positively trip-free release
- Available with cover
- Different mounting possibilities

Applications

- Power tools
- Household Equipment
- Power supplies and chargers
- Industrial appliances

Weblinks

pdf data sheet, html datasheet, General Product Information, Distributor-Stock-Check, Detailed request for product, Product News

| Rated Voltage AC | AC 240 VAC |
|---------------------------------|---------------------------------------|
| Rated Voltage DC | 48 VDC |
| Rated current range AC | 0.05 - 16 A |
| Conditional short circuit capa- | IEC 60934: PC1, AC 240 V: 2 kA |
| city Inc | |
| Short circuit capacity Icn | IEC 60934: at In < 6.5 A/240 VAC: 8 |
| | x ln |
| | IEC 60934: at In ≥ 6.5 A/240 VAC : 96 |
| | A |
| Degree of Protection | front side IP40 acc. to IEC 60529 |
| Dielectric Strength | 50 Hz: > 1.5 kV |
| | Impulse 1.2/50 µs: > 2.5 kV |
| Inculation Desigtance | 500VDC > 100 MO |

| city Inc | IEC 60934: PC1, AC 240 V: 2 KA |
|----------------------------|--|
| Short circuit capacity Icn | IEC 60934: at ln < 6.5 A/240 VAC : 8 x ln |
| | IEC 60934: at In ≥ 6.5 A/240 VAC : 96 A |
| Degree of Protection | front side IP40 acc. to IEC 60529 |
| Dielectric Strength | 50 Hz: > 1.5 kV |
| | Impulse 1.2/50 µs: > 2.5 kV |
| Insulation Resistance | $500\text{VDC} > 100\text{M}\Omega$ |
| Endurance typical | 2 x Ir: 500 switching cycles |
| Endurance minimum | Reset type |
| | AC: 2 x lr, cos φ 0.6: |
| | DC: $2 \times Ir$, $L/R = 2 - 3 \text{ ms}$: |
| | 50 switching cycles |

| Overload | IEC: min. 40 trips |
|---------------------------|---------------------------------|
| | @ 6 x lr, cos φ 0.6 |
| | UL / CSA: min. 50 trips |
| | @ 1.5 x lr, cos φ 0.75 |
| Allowable Operation Temp. | -5°C to 60°C |
| Vibration Resistance | ± 1.5 mm @ 10 - 60 Hz |
| | acc. to IEC 60068-2-6, test Fc |
| | 5 G @ 60 - 500 Hz |
| | acc. to IEC 60068-2-6, test Fc |
| Shock Resistance | 100 G / 6ms |
| | acc. to IEC 60068-2-27, test Ea |
| Tripping Type | Thermal |
| Actuation Type | Reset type |
| Weight | ca. 10g |
| · | <u> </u> |

Approvals and Compliances

Detailed information on product approvals, code requirements, usage instructions and detailed test conditions can be looked up in Details about Approvals

SCHURTER products are designed for use in industrial environments. They have approvals from independent testing bodies according to national and international standards. Products with specific characteristics and requirements such as required in the automotive sector according to IATF 16949, medical technology according to ISO 13485 or in the aerospace industry can be offered exclusively with customer-specific, individual agreements by SCHURTER.

Approvals

The approval mark is used by the testing authorities to certify compliance with the safety requirements placed on electronic products. Approval Reference Type: T11

| Approval Logo Cert | rtificates | Certification Body | Description |
|--------------------|-------------|--------------------|--|
| VDE VDE | E Approvals | VDE | VDE Certificate Number: 99759 |
| | Approvals | UL | UR File Number: E71572 |
| (CCC | C Approvals | ccc | CCC Certificate Number: 2024010307710413 |

Product standards

Product standards that are referenced

| Organization | Design | Standard | Description |
|--------------|-----------------------|-------------------|---|
| <u>IEC</u> | Designed according to | IEC 60934 | Circuit-breakers for equipment (CBE) |
| (UL) | Designed according to | UL 1077 | Standard for Supplementary Protectors for Use in Electrical Equipment |
| GF Group | Designed according to | CSA C22.2 No. 235 | Supplementary Protectors |
| (W) | Designed according to | GB 17701 | Circuit-breaker for equipment |

Application standards

Application standards where the product can be used

| Organization | Design | Standard | Description |
|--------------|--------------------------------|----------------|---|
| <u>IEC</u> | Suitable for applications acc. | IEC/UL 62368-1 | Audio/video, information and communication technology equipment - Part 1: Safety requirements |

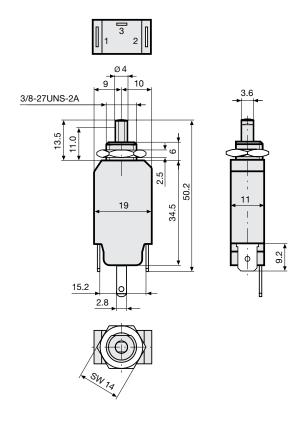
Compliances

The product complies with following Guide Lines

| Identification | Details | Initiator | Description |
|----------------|--------------------------------|-------------|---|
| C€ | CE declaration of conformity | SCHURTER AG | The CE marking declares that the product complies with the applicable requirements laid down in the harmonisation of Community legislation on its affixing in accordance with EU Regulation 765/2008. |
| UK CA | UKCA declaration of conformity | SCHURTER AG | The UKCA marking declares that the product complies with the applicable requirements laid down in the British Amendment of Regulation (EC) 765/2008. |
| Rohs | RoHS | SCHURTER AG | Directive RoHS 2011/65/EU, Amendment (EU) 2015/863 |
| 50 | China RoHS | SCHURTER AG | The law SJ $/T$ 11363-2006 (China RoHS) has been in force since 1 March 2007. It is similar to the EU directive RoHS. |
| REACH | REACH | SCHURTER AG | On 1 June 2007, Regulation (EC) No 1907/2006 on the Registration, Evaluation, Authorization and Restriction of Chemicals 1 (abbreviated as "REACH") entered into force. |

Dimension [mm]

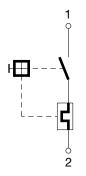
T11-214N



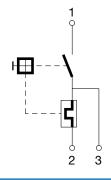


Diagrams

Rated current ≤7,5 A



Shunt terminal T11-...N ≤6,5 A



Typical internal resistance per pole

| Rated Current [A] | Internal Resistance [Ω] |
|-------------------|----------------------------------|
| 0.05 | 380.000 |
| 0.50 | 5.200 |
| 1.00 | 1.350 |
| 2.00 | 0.300 |
| 3.00 | 0.130 |
| 4.00 | 0.080 |
| 5.00 | 0.040 |
| 6.00 | 0.040 |
| 7.00 | 0.020 |
| 8.00 | 0.012 |
| 9.00 | 0.012 |
| 10.00 | 0.011 |
| 11.00 | 0.0095 |
| 12.00 | 0.0095 |
| 13.00 | 0.0085 |
| 14.00 | 0.0085 |
| 15.00 | 0.0075 |
| 16.00 | 0.0075 |

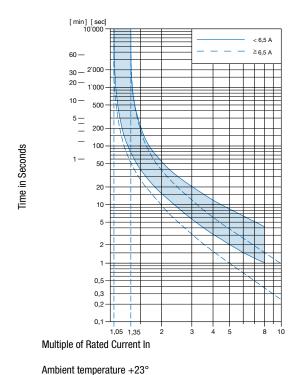
Effect of ambient temperature

The units are calibrated for an ambient temperature of +23°C. To determine the rated current for a lower or higher ambient temperature, use a correction factor (typical value) from the table below:

| Ambient Temperature [°C] | Correction factor |
|--------------------------|-------------------|
| -5 | 0.87 |
| 0 | 0.90 |
| +10 | 0.95 |
| +23 | 1.00 |
| +30 | 1.04 |
| +40 | 1.10 |
| +50 | 1.15 |
| +60 | 1.20 |

Example: Rated current = 5 A, Environmental temperature = 40 °C, --> Correction factor = 1.1, Resulting current = 5.5 A --> Round to next higher rated current: 6 A

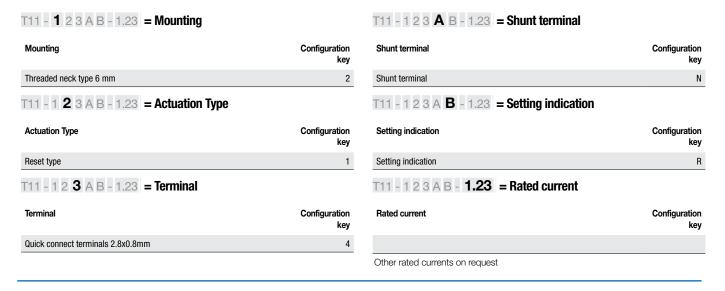
Time-Current-Curves



Config. Code

T11 - 1 2 3 A B - 1.23

The characters are placeholders for the correspondingly keys of selections from the key tables.



Variants

| Rated current | Construc | Construction variants | | Order Number |
|---------------|----------------|-----------------------|---|--------------|
| | Shunt terminal | Setting indication | | |
| 0.6 A | | | - | 4400.0261 |
| 1.5 A | | | - | 4400.0422 |
| 2.5 A | | | - | 4400.0089 |
| 6.0 | | | - | 4400.0144 |

Rated current Construction variants Config. Code Order Number

Shunt terminal Setting indication

Availability for all products can be searched real-time: https://www.schurter.com/en/info-center/support-tools/stock-check-distributors

Packaging Unit

100 Pcs

Accessories

Description



T-Line_Accessories Accessories to T-Line

information. All content is subject to modifications and amendments. Information furnished is believed to be accurate and reliable. However, users should independently evaluate the suitability and test each

product selected for their own applications.