1-stage filter for 3-phase systems







Case 4C-50

See below:

Applications

IEC 60204-1

Weblinks

Approvals and Compliances

- Voltage rating 520 VAC for world wide acceptance

- Protection against interference voltage from the mains

verters, Stepper Motor Drives, UPS-Systems, Inverters

- Suitable for use in equipment according to IEC/UL 62368-1

Description

- Terminals for three phases and ground
- 1 stage
- Very high attenuation
- Industrial or low leakage current versions

Unique Selling Proposition

- Compact design with small footprint
- Single-stage filter for high efficiency
- Light weight design
- Wide temperature range

Technical Data

Rated Current	16 - 230A
Rated voltage	300/520 VAC, 50/60 Hz
Approval for	16 - 230A @ 50 °C / 300/520 VAC; 50/60 Hz
Overload Current	1.5 x lr for 1 minute, per hour
Dielectric Strength	> 2.25 kVDC between L-L
	> 2.75 kVDC between L-PE
	Test voltage 2 sec
Number of Filter Stages	1-stage
Weight	0.9 - 4 kg
Material: Housing	Metal
Sealing Compound	UL 94V-0

Mounting Screw-on mounting on chassis Terminal Screw clamps Operating Temperature -40 °C to 100 °C Climatic Category 40/100/21 acc. to IEC 60068-1 Degree of Protection IP20 acc. to IEC 60529 Protection Class Suitable for appliances with protection class I acc. to IEC 61140 MTBF > 200'000 h acc. to MIL-HB-217 F

- Especially designed for industrial applications such as: Frequency Con-

- Variants Machine Safety suitable for machine applications according to

pdf data sheet, html datasheet, General Product Information, Approvals, Distributor-Stock-Check, Detailed request for product, Microsite

Approvals and Compliances

Detailed information on product approvals, code requirements, usage instructions and detailed test conditions can be looked up in Details about Approvals

SCHURTER products are designed for use in industrial environments. They have approvals from independent testing bodies according to national and international standards. Products with specific characteristics and requirements such as required in the automotive sector according to IATF 16949, medical technology according to ISO 13485 or in the aerospace industry can be offered exclusively with customer-specific, individual agreements by SCHURTER.

Approvals

The approval mark is used by the testing authorities to certify compliance with the safety requirements placed on electronic products. Approval Reference Type: FMAC NEO

Approval Logo	Certificates	Certification Body	Description
10	VDE Approvals	VDE	Certificate Number: 40049000
c FN us	UL Approvals	UL	UR File Number: E72928

Product standards

Product standards that are referenced

			Description Passive filters for suppressing electromagnetic interference			
Organization	Design	Standard	Description			
IEC	Designed according to	IEC 60939	Passive filters for suppressing electromagnetic interference			
(Y)	Designed according to	UL 1283	Passive filters for suppressing electromagnetic interference			

Application standards

Application standards where the product can be used

Organization	Design	Standard	Description
IEC.	Suitable for applications acc.	IEC/UL 62368-1	Audio/video, information and communication technology equipment - Part 1: Safety requirements

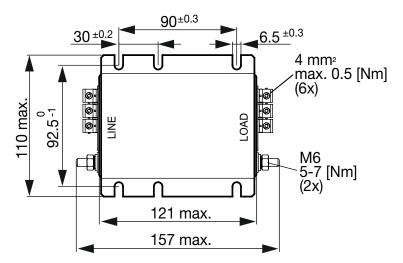
Compliances

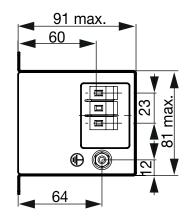
The product complies with following Guide Lines

Identification	Details	Initiator	Description
CE	CE declaration of conformity	SCHURTER AG	The CE marking declares that the product complies with the applicable requirements laid down in the harmonisation of Community legislation on its affixing in accordance with EU Regulation 765/2008.
UK CA	UKCA declaration of conformity	SCHURTER AG	The UKCA marking declares that the product complies with the applicable requirements laid down in the British Amendment of Regulation (EC) 765/2008.
Rohs	RoHS	SCHURTER AG	Directive RoHS 2011/65/EU, Amendment (EU) 2015/863
Ø	China RoHS	SCHURTER AG	The law SJ / T 11363-2006 (China RoHS) has been in force since 1 March 2007. It is similar to the EU directive RoHS.
REACH	REACH	SCHURTER AG	On 1 June 2007, Regulation (EC) No 1907/2006 on the Registration, Evaluation, Authorization and Restriction of Chemicals 1 (abbreviated as "REACH") entered into force.

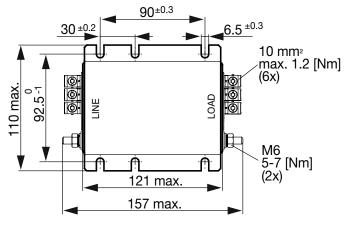
Dimension [mm]

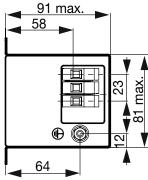
Case 5A-4



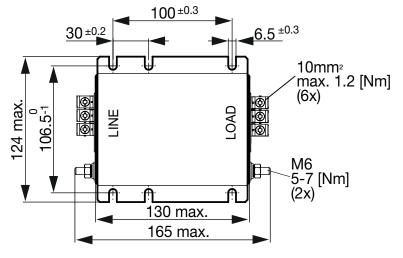


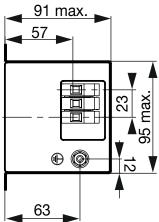
Case 5A-10



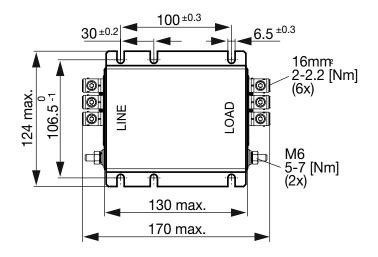


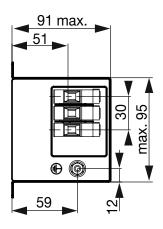
Case 5B-10



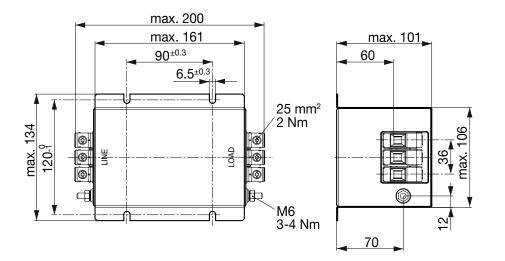


Case 5B-16

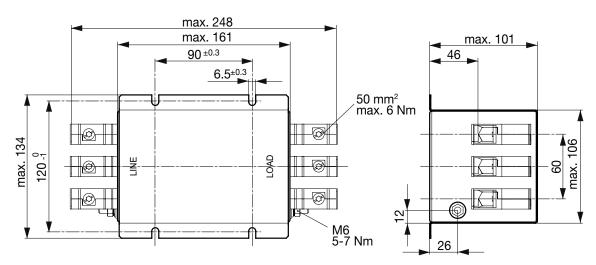




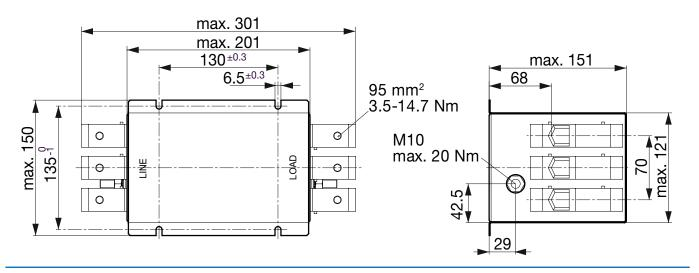
Case 4C-25



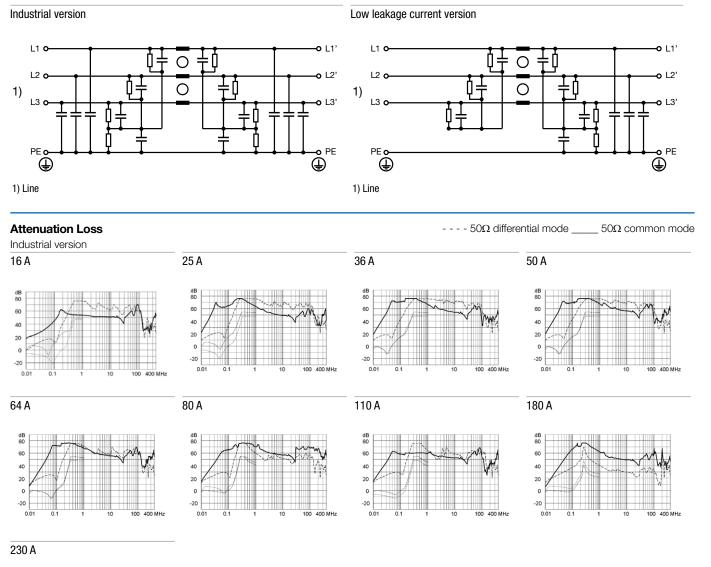
Case 4C-50

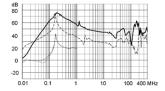


Case 4D



Diagrams

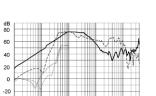




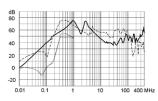
50 A

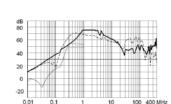
Low leakage current version





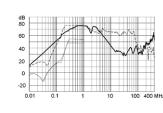




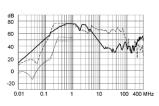


25 A

400 MH



36 A



Variants

Rated Current @ Ta 50°C [A]	Filter Type	Machine Safety	Power Dissipa- tion [W]	Contact Resistance [mΩ]	Leakage Cur- rent [mA] @ 440V, 60Hz 1)	Weight [kg]	Screw clamps [mm2] 2)	Housing	Order Number
16	Industrial version	•	1.6	6.2	10.5	0.9 kg	4	5A-4	3-138-283
25	Industrial version	٠	1.9	3	10.7	1.1 kg	10	5A-10	3-138-284
36	Industrial version	•	3.2	2.4	10.7	1.2 kg	10	5B-10	3-138-285
50	Industrial version	٠	6	2.4	11.4	1.2 kg	10	5B-10	3-138-286
64	Industrial version	•	3.7	0.9	11.4	1.3 kg	16	5B-16	3-138-287
80	Industrial version	•	4	0.6	12.2	1.4 kg	25	4C-25	3-138-288
110	Industrial version	•	4.9	0.4	12.2	2.5 kg	50	4C-50	3-138-289
180	Industrial version	٠	4.4	0.1	12.2	3 kg	95	4D	3-138-290
230	Industrial version	•	5.8	0.1	13.1	4 kg	95	4D	3-138-291
16	Low leakage current version	•	1.6	6.2	1.4	0.9 kg	4	5A-4	3-138-292
25	Low leakage current version	•	1.9	3	3	1.1 kg	10	5A-10	3-138-293
36	Low leakage current version	•	3.2	2.4	3	1.2 kg	10	5B-10	3-138-294
50	Low leakage current version	•	6	2.4	3	1.2 kg	10	5B-10	3-138-296
64	Low leakage current version	•	3.7	0.9	3	1.3 kg	16	5B-16	3-138-297
16	Industrial version		1.6	6.2	10.5	0.9 kg	4	5A-4	3-104-580
25	Industrial version		1.9	3	10.7	1.1 kg	10	5A-10	3-104-581
36	Industrial version		3.2	2.4	10.7	1.2 kg	10	5B-10	3-104-582
50	Industrial version		6	2.4	11.4	1.2 kg	10	5B-10	3-104-583
64	Industrial version		3.7	0.9	11.4	1.3 kg	16	5B-16	3-104-584
80	Industrial version		4	0.6	12.2	1.4 kg	25	4C-25	3-104-585
110	Industrial version		4.9	0.4	12.2	2.5 kg	50	4C-50	3-104-586
180	Industrial version		4.4	0.1	12.2	3 kg	95	4D	3-104-587
230	Industrial version		5.8	0.1	13.1	4 kg	95	4D	3-104-588
16	Low leakage current version		1.6	6.2	1.4	0.9 kg	4	5A-4	3-104-862
25	Low leakage current version		1.9	3	3	1.1 kg	10	5A-10	3-104-841
36	Low leakage current version		3.2	2.4	3	1.2 kg	10	5B-10	3-104-872

Rated Current @ Ta 50°C [A]	Filter Type	Machine Safety	Power Dissipa- tion [W]	Contact Resistance [m Ω]	Leakage Cur- rent [mA] @ 440V, 60Hz 1)	Weight [kg]	Screw clamps [mm2] 2)	Housing	Order Number
50	Low leakage current version		6	2.4	3	1.2 kg	10	5B-10	3-104-873
64	Low leakage current version		3.7	0.9	3	1.3 kg	16	5B-16	3-104-874

Availability for all products can be searched real-time: https://www.schurter.com/en/info-center/support-tools/stock-check-distributors

1) Leakage current according IEC 60939-1

2) Maximum conductor cross section (wire gauge) to be used; a comparative table for AWG and mm² values can be found in the general product information https://www.schurter.com/en/FAQ#10

1 Pcs